

Qeelectron®

Building & home evolution

PRODUCTS CATALOGUE





Eelectron is an Italian company that manufactures electronic devices, hardware and software on KNX and Bluetooth standard.

Its product range addresses building automation, hotel automation and home evolution sectors with a deep focus on complex environments management and experience in integrated solutions.

Eelectron's philosophy of comprehensive aesthetic design and engagement in developing higly innovative devices combines with KNX interoperability and compliance with the most stringent international quality standards.

Eelectron's experience is at the user's service for demanding clients that require training activities, assistance on products and continuous development that focuses on emerging needs and applications, energy saving and achievement of simple and efficient solutions for the benefit of occupants and managers.

Today Eelectron is leading the market by following his roots and including new technologies.









Eelectron SpA is a Training Center certificated by KNX Association. For more informations concerning our courses, check our site:

www.eelectron.com













Shareholder of KNX Association since 2005, Eelectron is an example of technological leadership in the application of the common European standard protocol.

The EIB/KNX technology standard is now the most widely used in the field of control for buildings with service and residential uses, covering more than 10,000 devices produced by some 130 leading manufacturers in electronics / devices, and more than 12 million nodes installed worldwide.

KNX is approved by:

- European Standard (CENELEC EN 50090, CEN EN CEN 13321-1 and EN 1332-2 "KNXnet / IP")
- International Standard (ISO / IEC 14543-3)
- Chinese Standard (GB / Z 20965)
- U.S. Standard (ANSI / ASHRAE 135)

It allows to combine Comfort and Savings, with long term investment protection, freedom of service provision and constant Technology Evolution.

Thanks to the KNX standard technology, various integrations are available on the system; therefore, together with Eelectron's know-how, various technical requirements can be addressed.

KNX flexibility offers the possibility to add or reprogram new devices after installation and meets the needs of completion in renovations or extensions.

For more information see the Konnex website at:

www.knx.org

INDEX

9025	6
3025	18
EELECTA	22
HORIZONE	26
TOUCH PANELS	30
DOCKING STATION	32
ESUITE	33
SYNCHRONICITY	34
ACTUATORS	42

Design Controls

Research, development, design, production. Made in Italy



9025 KNX is a set of touch switches, a range dedicated to temperature management, and a technological system to control smart buildings.







55x55, 4 Controls, different Materials. Integrated thermostat detecting and regulating a desired temperature. Materials, functionalities, finishing are essential values for your environment project.



A product range dedicated to democratic, smart and creative design.

To the interaction between users and lighting control, energy saving, temperature control, entertainment.
















KNX Capacitive Switch

The KNX® 9025 switch range consists of 2 - 4 - 6 - 8 - 10 channels capacitive buttons. Each button can be configured to manage on/off commands, dimming, shutters and venetians control, scene recall and control, objects sequences etc;

Device includes a 2 stage Room Temperature Controller with integrated PI to control heating and cooling equipments, valves, 2 and 4 pipes fan coils; etc. Device has an embedded temperature sensor and a rear 2 poles connector configurable as digital or analog input; It's possible to connect an additional NTC temperature probe (eelectron codes TS01A01ACC or TS01B01ACC - not included) to perform a direct temperature measurement. 9025 range has a RGB led bar on the front side in order to visualize feedbacks or other values available over the KNX bus (function available on the RGB range). Devices are available in 2 ranges: STANDARD and RGB; each range may have glasses in CUSTOM version. Using glasses in CUSTOM version is possible to light up custom and interchangeable icons matching with the associated function. The 9025 KNX® range is mounted in 2 module box and is compliant with main standards (British, German,

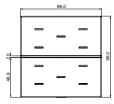
Device is equipped with KNX communication interface.

Technical Features

Mechanical data	• Dimensions: (W x H x D) 96 x 96 x 36 mm
Mounting	British box, German box or Italian 2 modules box
Supply	• Via bus EIB/KNX cable: 21 ÷ 32 Vdc
Rear Input - digital mode	 For free potential contacts (dry contacts) Max. length of Connecting Cables ≤ 10 m (twisted cable)
Rear input - analog mode for temperature probe	For NTC temperature probe eelectron code: • TS01A01ACC (range from -20°C to +100°C) • TS01B01ACC (range from -50°C to +60°C) • Max. length of Connecting Cable: ≤ 20 m (twisted cable)

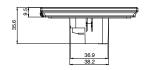


STANDARD RANGE










2 Modules Version



Order Codes

KNX Capacitive Switch Boards

CS10A01KNX-1

KNX Capacitive switch - White CS10A01KNX-3

KNX Capacitive switch - Black

Standard Range Covers 9025GL02A01

Glass 2 channels - White

9025GL04A01

Glass 4 channels - White

9025GL06A01

Glass 6 channels - White

9025GL08A01

Glass 8 channels - White

9025GL10A01

Glass 10 channels - White

9025GL02A03

Glass 2 channels - Black

9025GL04A03

Glass 4 channels - Black

9025GL06A03

Glass 6 channels - Black

9025GL08A03

Glass 8 channels - Black

9025GL10A03

Glass 10 channels - Black

RGB Range Covers 9025GL02B01

Glass 2 channels - White

9025GL04B01

Glass 4 channels - White

9025GL06B01

Glass 6 channels - White

9025GL08B01

Glass 8 channels - White

9025GL10B01

Glass 10 channels - White

9025GL02B03

Glass 2 channels - Black

9025GL04B03

Glass 4 channels - Black

9025GL06B03

Glass 6 channels - Black

9025GL08B03

Glass 8 channels - Black

9025GL10B03

Glass 10 channels - Black

CUSTOM Standard Range 9025GL10C01

Custom glass - White 9025GL10C03

Custom glass - Black

CUSTOM RGB Range

9025GL10D01 Custom double glass - White

9025GL10D03

Custom double glass - Black

9025 evolving skills

2 Modules Version

KNX Capacitive Switch Boards



CS10A01KNX-1 Capacitive switch KNX - White



CS10A01KNX-3
Capacitive switch KNX - Black

Standard Range Covers



9025GL02A01 Glass 2 channels - White



9025GL02A03 Glass 2 channels - Black



9025GL04A01 Glass 4 channels - White



9025GL04A03 Glass 4 channels - Black



9025GL06A01 Glass 6 channels - White



9025GL06A03 Glass 6 channels - Black



9025GL08A01 Glass 8 channels - White



9025GL08A03



9025GL10A01 Glass 10 channels - White



9025GL10A03 Glass 10 channels - Black

RGB Range Covers



9025GL02B01 Double glass 2 ch. - White



9025GL02B03 Double glass 2 ch. - Black



9025GL04B01 Double glass 4 ch. - White



9025GL04B03 Double glass 4 ch. - Black



9025GL06B01 Double glass 6 ch. - White



9025GL06B03 Double glass 6 ch. - Black



9025GL08B01 Double glass 8 ch. - White



9025GL08B03 Double glass 8 ch. - Black



9025GL10B01 Double glass 10 ch. - White



9025GL10B03 Double glass 10 ch. - Black

Standard & RGB Range Covers — CUSTOM




9025GL10C01 CUSTOM glass White



9025GL10C03 CUSTOM glass Black



9025GL10D01 CUSTOM double glass White



9025GL10D03 CUSTOM double glass Black

KNX Capacitive Switch


The KNX® 9025 switch range consists of 4 - 8 - 10 channels capacitive buttons. Each button can be configured to manage on/off commands, dimming, shutters and venetians control, scene recall and control, objects sequences etc;


Device includes a 2 stage Room Temperature Controller with integrated PI to control heating and cooling equipments, valves, 2 and 4 pipes fan coils; etc. Device has an embedded temperature sensor and a rear 2 poles connector configurable as digital or analog input; It's possible to connect an additional NTC temperature probe (eelectron codes TS01A01ACC or TS01B01ACC - not included) to perform a direct temperature measurement. 9025 range has a RGB led bar on the front side in order to visualize feedbacks or other values available over the KNX bus (function available on the RGB range). Devices are available in 2 ranges: STANDARD and RGB; each range may have glasses in CUSTOM version. Using glasses in CUSTOM version is possible to light up custom and interchangeable icons matching with the associated function. The 9025 KNX® range is mounted in 3 module box and is compliant with main standards (British, German, Italian, etc).

Device is equipped with KNX communication interface.

Technical Features

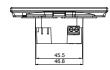
Mechanical data	• Dimensions: (W x H x D) 96 x 96 x 36 mm
Mounting	British box, German box or Italian 2/3 modules box
Supply	• Via bus EIB/KNX cable: 21 ÷ 32 Vdc
Rear Input - digital mode	 For free potential contacts (dry contacts) Max. length of Connecting Cables ≤ 10 m (twisted cable)
Rear input - analog mode for temperature probe	For NTC temperature probe eelectron code: • TS01A01ACC (range from -20°C to +100°C) • TS01B01ACC (range from -50°C to +60°C) • Max. length of Connecting Cable: ≤ 20 m (twisted cable)

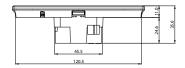




STANDARD RANGE

RGB RANGE





3 Modules Version



Order Codes

KNX Capacitive Switch Boards CS10A01KNX-1-3M

KNX Capacitive switch - 3 Modules - White

CS10A01KNX-3-3M

KNX Capacitive switch - 3 Modules - Black

Standard Range Covers 9025GL304A01

Glass 4 channels - 3 Modules - White

9025GL308A01

Glass 8 channels - 3 Modules - White

9025GL310A01

Glass 10 channels - 3 Modules - White

9025GL304A03

Glass 4 channels - 3 Modules - Black

9025GL308A03

Glass 8 channels - 3 Modules - Black

9025GL310A03

Glass 10 channels - 3 Modules - Black

RGB Range Covers

9025GL304B01

Glass 4 channels - 3 Modules - White

9025GL308B01

Glass 8 channels - 3 Modules - White

9025GL310B01

Glass 10 channels - 3 Modules - White

9025GL304B03

Glass 4 channels - 3 Modules - Black

9025GL308B03

Glass 8 channels - 3 Modules - Black

9025GL310B03

Glass 10 channels - 3 Modules - Black

CUSTOM Standard Range

9025GL310C01

Custom glass - 3 Modules - White

9025GL310C03

Custom glass - 3 Modules - Black

CUSTOM RGB Range

9025GL310D01

Custom double glass - 3 Modules - White

9025GL310D03

Custom double glass - 3 Modules - Black

evolving skills

3 Modules Version

KNX Capacitive Switch Boards



CS10A01KNX-1 - 3M Capacitive switch KNX - White



CS10A01KNX-3 - 3M Capacitive switch KNX - Black

Standard Range Covers



9025GL304A01 Glass 4 channels - White



9025GL304A03



9025GL308A01



9025GL308A03



9025GL310A01 Glass 10 channels - White



9025GL310A03

RGB Range Covers



9025GL304B01 Double glass 4 ch. - White



9025GL304B03 Double glass 4 ch. - Black



9025GL308B01 Double glass 8 ch. - White



9025GL308B03 Double glass 8 ch. - Black



9025GL310B01 Double glass 10 ch. - White



9025GL310B03 Double glass 10 ch. - Black

Standard & RGB Range Covers — CUSTOM




9025GL310C01 CUSTOM glass White



9025GL310C03 CUSTOM glass Black



9025GL310D01 CUSTOM double glass White



9025GL310D03 CUSTOM double glass Black

CUSTOM version covers have to be associated with dedicated interchangeable icons sheets.

KNX Thermostat / Humidistat

The 9025 thermostat is a KNX® room temperature controller that includes 7 Order Codes configurable capacitive buttons for on / off, dimming, rolling shutters and venetian controls, scene recall and control, object sequences, local thermostat controls, etc.

Device offers a 2 stage thermostat with integrated PI controller to control heating and cooling equipments, valves, 2 and 4 pipes fan coils etc..

Device has an embedded temperature sensor and a rear 2 poles connector, configurable as digital or analog input; It's possible to connect an additional NTC temperature probe (eelectron codes TS01A01ACC or TS01B01ACC - not included) to perform a direct temperature measurement.

A version with integrated temperature and relative humidity sensor is available usable for controlling actuators for ambient humidity control.

9025 range has a RGB led bar on the front side in order to visualize thermostat operating modes or feedbacks and other values available over the KNX bus. The device includes an RGB led bar on the front to display status or other values available on the KNX bus. Glass covers are available for HOTEL or RESIDENTIAL applications; both covers can be in CUSTOM version. Using glasses in CUSTOM version is possible to light up custom and interchangeable icons matching with the associated function.

The 9025 KNX® range is mounted in 2 module box and is compliant with mainstandards (British, German, Italian, etc).

Device is equipped with KNX communication interface.

Technical Features

Mechanical data	• Dimensions: (W x H x D) 96 x 96 x 36 mm
Mounting	British box, German box or Italian 2 modules box
Supply	• Via bus EIB/KNX cable: 21 ÷ 32 Vdc
Rear Input - digital mode	 For free potential contacts (dry contacts) Max. length of Connecting Cables ≤ 10 m (twisted cable)
Rear input - analog mode for temperature probe	For NTC temperature probe eelectron code: • TS01A01ACC (range from -20°C to +100°C) • TS01B01ACC (range from -50°C to +60°C) • Max, length of Connecting Cable: < 20 m (twisted cable)

2 Modules Version



Order Codes

KNX Thermostat/Humidistat Boards RT07A01KNX-1

KNX Capacitive Thermostat - White

RH07A01KNX-1

KNX Capacitive Thermostat/Humidistat White

RT07A01KNX-3

KNX Capacitive Thermostat - Black

RH07A01KNX-3

KNX Capacitive Thermostat/Humidistat Black

Thermostat/Humidistat Covers 9025GT07B01R

Double glass RESIDENTIAL display White

9025GT07B01H

Double glass HOTEL display White

9025GT07B03R

Double glass RESIDENTIAL display Black

9025GT07B03H

Double glass HOTEL display Black

Custom Version Covers 9025GT07D01R

CUSTOM double glass RESIDENTIAL White

9025GT07D03R

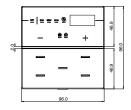
CUSTOM double glass RESIDENTIAL Black

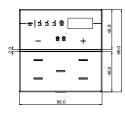
9025GT07D01H

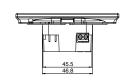
CUSTOM double glass HOTEL White

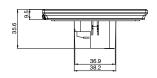
9025GT07D03H

CUSTOM double glass HOTEL Black











2 Modules Version

KNX Capacitive Thermostat Boards



RT07A01KNX-1 KNX capacitive thermostat White



RH07A01KNX-1 KNX capacitive thermostat/humidistat White



RT07A01KNX-3 KNX capacitive thermostat



RH07A01KNX-3
KNX capacitive thermostat/humidistat
Black

Thermostat/Humidistat Covers



9025GT07B01-R Double glass RESIDENTIAL display White



9025GT07B01-H Double glass HOTEL display White



9025GT07B03-R Double glass RESIDENTIAL display Black



9025GT07B03-H Double glass HOTEL display Black

Custom Version — Residential



9025GT07D01-R CUSTOM double glass RESIDENTIAL display White



9025GT07D03-R CUSTOM double glass RESIDENTIAL display

Custom Version — Hotel



9025GT07D01-H CUSTOM double glass HOTEL display White



9025GT07D03-H CUSTOM double glass HOTEL display Black

KNX Thermostat / Humidistat



RT07A01KNX-1-3M KNX capacitive thermostat - White



RH07A01KNX-1-3M



KNX capacitive thermostat/humidistat - White



RT07A01KNX-3-3M KNX capacitive thermostat - Black



RH07A01KNX-3-3M KNX capacitive thermostat/humidistat - Black

Thermostat/Humidistat Covers



9025GT307B01-R Double glass RESIDENTIAL display - White



9025GT307B01-H Double glass HOTEL display - White



9025GT307B03-R Double glass RESIDENTIAL display - Black



9025GT307B03-H Double glass HOTEL display - Black

Custom Version — Residential



9025GT307D01-R CUSTOM double glass RESIDENTIAL



9025GT307D03-R CUSTOM double glass RESIDENTIAL

Custom Version — Hotel



9025GT307D01-H CUSTOM double glass HOTEL - White



9025GT307D03-H CUSTOM double glass HOTEL - Black

3 Modules Version



Order Codes

KNX Thermostat/Humidistat Boards RT07A01KNX-1-3M

KNX Capacitive Thermostat - 3 Modules White

RH07A01KNX-1-3M

KNX Capacitive Thermostat/Humidistat 3 Modules - White

RT07A01KNX-3-3M

KNX Capacitive Thermostat - 3 Modules Black

RH07A01KNX-3-3M

KNX Capacitive Thermostat/Humidistat 3 Modules - Black

Thermostat/Humidistat Covers 9025GT307B01-R

Double glass RESIDENTIAL display - 3 Modules - White

9025GT307B01-H

Double glass HOTEL display - 3 Modules White

9025GT307B03-R

Double glass RESIDENTIAL display - 3 Modules - Black

9025GT307B03-H

Double glass HOTEL display - 3 Modules

Custom Version Covers 9025GT307D01-R

CUSTOM double glass RESIDENTIAL - 3 Modules - White

9025GT307D03-R

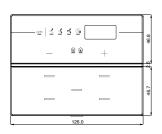
CUSTOM double glass RESIDENTIAL - 3 Modules - Black

9025GT307D01-H

CUSTOM double glass HOTEL - 3 Modules - White

9025GT307D03-H

CUSTOM double glass HOTEL - 3 Modules - Black





Door Panel

The KNX® 9025 capacitive doorpanel is a capacitive switch with RGB led bar; it is used in combination with the glass covers available in black or white; these cover glasses can be ordered in a specific version for the required application. The upper part of the glass can have a personalized, backlit room number; the lower part provides a key for the bell function, one for the 'do not disturb' function (DND) and one for the 'make up room' function (MUR). 2 other buttons customizable on request are available. Device includes a 2 stage Room Temperature Controller with integrated PI to control heating and cooling equipments, valves, 2 and 4 pipes fan coils; etc. Device has an embedded temperature sensor and a rear 2 poles connector configurable as digital or analog input; It's possible to connect an additional NTC temperature probe (eelectron codes TS01A01ACC or

TS01B01ACC – not included) to perform a direct temperature measurement. Device has a RGB led bar on the front side in order to visualize feedbacks

or other values available over the KNX bus (function available on the RGB



range).

CS05B01KNX-1
KNX Capacitive switch door panel - White



CS05B01KNX-3
KNX Capacitive switch door panel - Black



Order Codes

KNX Capacitive Switch Boards CS05B01KNX-1

KNX Capacitive switch - White

CS05B01KNX-3

KNX Capacitive switch - Black

Door Panel Covers 9025GL02E01

Door panel 2 ch. - White + RGB

9025GL02E03

Door panel 2 ch. - Black + RGB

Door Panel RGB Covers



9025GL02E01 Door panel 2 ch. - White + RGB - DND/MUR + Bell



9025GL02E03

Door panel 2 ch. - Black + RGB - DND/MUR + Bell

Technical Features

Mechanical data	• Dimensions: (W x H x D) 96 x 96 x 36 mm
Mounting	British box, german box or italian 2 modules box
Rear Input - digital mode	 For free potential contacts (dry contacts) Max. length of Connecting Cables ≤ 10 m (twisted cable)
Rear input - analog mode for temperature probe	For NTC temperature probe eelectron code: • TS01A01ACC (range from -20°C to +100°C) • TS01B01ACC (range from -50°C to +60°C) • Max. length of Connecting Cable: ≤ 20 m (twisted cable)

Bedside Panel

9025 custom Bedside Panel includes the features of the Standard 9025 switch: consists of 4 – 8 – 10 channels capacitive buttons. Each button can be configured to manage on/off commands, dimming, shutters and venetians control, scene recall and control, objects sequences etc; device includes a 2 stage Room Temperature Controller with integrated PI to control heating and cooling equipments, valves, 2 and 4 pipes fan coils; etc. Device has an embedded temperature sensor and a rear 2 poles connector con gurable as digital or analog input; It's possible to connect an additional NTC temperature probe (eelectron codes TS01A01ACC or TS01B01ACC – not included) to perform a direct temperature measurement.

The glass bedside panel, as in the CUSTOM version of the 9025 series, has the possibility of back lighting custom and interchangeable icons matching with the associated function. The product is intended to fullfill the request of the hotel market including high possibility of customization through dedicated icons set, two sockets (not included) and a minimal elegant design.



Order Codes

KNX Capacitive Switch Boards CS05B01KNX-1

KNX Capacitive switch - White

CS05B01KNX-3

KNX Capacitive switch - Black

Bedside Panel Plate 9025GL10C01-B2R

Custom Bedside Panel Plate - 2 Sockets - Right White

9025GL10C03-B2R

Custom Bedside Panel Plate - 2 Sockets - Right Black

9025GL10C01-B2L

Custom Bedside Panel Plate - 2 Sockets - Left White

9025GL10C03-B2L

Custom Bedside Panel Plate - 2 Sockets - Left Black



CS10A01KNX-1 Capacitive switch KNX - White



CS10A01KNX-3
Capacitive switch KNX - Black

Custom Bedside Panel Plate



9025GL10C01-B2R Custom Bedside Panel Plate - 2 Sockets Right White




9025GL10C01-B2L Custom Bedside Panel Plate - 2 Sockets



9025GL10C03-B2R Custom Bedside Panel Plate - 2 Sockets Right Black




9025GL10C03-B2L Custom Bedside Panel Plate - 2 Sockets Left Black






Icons Sheet Sets



9025ISA-1

icon sheet SET A | White 32 icons



9025ISB-1

icon sheet SET B | White 32 icons



9025ISC-1

icon sheet SET C | White 32 icons




9025ISD-1

icon sheet SET D | White 32 icons



9025ISE-1

icon sheet SET E | White 32 icons




9025ISF-1

icon sheet SET F | White 32 icons




9025ISH-1

icon sheet SET H | White 32 icons



9025ISA-3

icon sheet SET A | Black 32 icons



9025ISB-3

icon sheet SET B | Black 32 icons



9025ISC-3

SET C | Black 32 icons



9025ISD-3

icon sheet SET D | Black 32 icons

Order Codes

9025ISA-1

Icon sheet SET A - 32 icons - White

9025ISB-1

Icon sheet SET B - 32 icons - White

9025ISC-1

Icon sheet SET C - 32 icons - White

9025ISD-1

Icon sheet SET D - 32 icons - White

9025ISE-1

Icon sheet SET E - 32 icons - White

9025ISE-1

Icon sheet SET F - 32 icons - White

9025ISH-1

Icon sheet SET H - 32 icons - White

9025ISA-3

Icon sheet SET A - 32 icons - Black

9025ISB-3

Icon sheet SET B - 32 icons - Black

9025ISC-3

Icon sheet SET C - 32 icons - Black

9025ISD-3

Icon sheet SET D - 32 icons - Black

9025ISE-3

Icon sheet SET E - 32 icons - Black

9025ISF-3

Icon sheet SET F - 32 icons - Black


9025ISH-3

Icon sheet SET H - 32 icons - Black



9025ISE-3

icon sheet SET E | Black 32 icons



9025ISF-3

icon sheet SET F | Black 32 icons



9025ISH-3

icon sheet SET H | Black 32 icons

9025 Humidity - Temperature Controller

The environmental sensor HC06A01KNX is a device of the 9025 series, it is wall-mounted and finished with a white or black glass.

The HC06A01KNX device integrates humidity and temperature sensors.

The device is also equipped with a 2-way connector on the rear side that can be configured as a digital or analogue input; in fact it is possible to connect an additional NTC probe to the device (eelectron code TS01A01ACC or TS01B01ACC - not included) to obtain a second temperature measurement. The device includes 2 double-stage thermostats for controlling two distinct areas, both with an integrated PI controller for driving heating and cooling equipment, valves, 6-way valves, 2 and 4-pipe fan coils, etc ...

The humidity sensor manages the reading of the relative humidity in the environment and allows threshold control with hysteresis of humidification and dehumidification equipments.

The device embeds 6 capacitive keys for the management of on / off commands, dimmers, shutters and blinds, execution and learning of scenarios, object sequences, local thermostat controls, etc.

It includes a RGB LED on the front side for displaying states (temperature, humidity and CO2) or other quantities available on the KNX bus.



9025GH06 L01 Single glass line 6 ch. - White



9025GH06 L03 Single glass line 6 ch. - Black

Technical Features

Mechanical data	• Dimensions: (W x H x D) 96 x 96 x 36 mm
Mounting	British box, German box or Italian 2 modules box
Supply	• Via bus EIB/KNX cable: 21 ÷ 32 Vdc
Rear Input - digital mode	 For free potential contacts (dry contacts) Max. length of Connecting Cables ≤ 10 m (twisted cable) Voltage Scanning 3,3 Vdc (internally generated)
Rear input - analog mode for temperature probe	For NTC temperature probe eelectron code: • TS01A01ACC (range from -20°C to +100°C) • TS01B01ACC (range from -50°C to +60°C) • Max. length of Connecting Cable: ≤ 20 m (twisted cable)



Order Codes

KNX Capacitive Switch Boards HC06A01KNX-3

Humidity Sensor + Thermostat - Inwall - No Display - White

HC06A01KNX-1

Humidity Sensor + Thermostat - Inwall - No Display - Black

RGB Range Covers 9025GH06L01

Single glass line 6 ch. - White

9025GH06L03

Single glass line 6 ch. - Black

9025 Multisensor Controller

The environmental sensor MC06A01KNX is a device of the 9025 series, it is wall-mounted and finished with a white or black glass.

In the MC06A01KNX device there are 3 sensors available: temperature, humidity and CO_2 , this measure is detected by using an integrated probe specially designed to detect CO_2 data directly and not through calculations based on other sensors.

The device is also equipped with a 2-way connector on the rear side that can be configured as a digital or analogue input; in fact it is possible to connect an additional NTC probe to the device (eelectron code TS01A01ACC or TS01B01ACC - not included) to obtain a second temperature measurement. The device includes 2 double-stage thermostats for controlling two distinct areas, both with an integrated PI controller for driving heating and cooling equipment, valves, 6-way valves, 2 and 4-pipe fan coils, etc ...

The humidity sensor manages the reading of the relative humidity in the environment and allows threshold control with hysteresis of humidification and dehumidification equipments.

The device embeds 6 capacitive keys for the management of on / off commands, dimmers, shutters and blinds, execution and learning of scenarios, object sequences, local thermostat controls, etc.

It includes a RGB LED on the front side for displaying states (temperature, humidity and CO₂) or other quantities available on the KNX bus.



9025GM06L01 Single glass line 6 ch. - White



9025GM06L03 Single glass line 6 ch. - Black



Order Codes

KNX Capacitive Switch Boards MC06A01KNX-1

Multisensor CO₂ + Humidity + Temperature - Inwall - No Display - White

MC06A01KNX-3

Multisensor CO₂ + Humidity + Temperature - Inwall - No Display - Black

RGB Range Covers 9025GM06L01

Single glass line 6 ch. - White

9025GM06L03

Single glass line 6 ch. - Black

Technical Features

Mechanical data	• Dimensions: (W x H x D) 96 x 96 x 40 mm
Mounting	British box, German box or Italian 2 modules box
Supply	• Via bus EIB/KNX cable: 21 ÷ 32 Vdc
Rear Input - digital mode	 For free potential contacts (dry contacts) Max. length of Connecting Cables ≤ 10 m (twisted cable) Voltage Scanning 3,3 Vdc (internally generated)
Rear input - analog mode for temperature probe	For NTC temperature probe eelectron code: • TS01A01ACC (range from -20°C to +100°C) • TS01B01ACC (range from -50°C to +60°C) • Max. length of Connecting Cable: ≤ 20 m (twisted cable)

55x55 KNX Switch

4 CHANNELS + THERMOSTAT

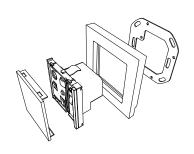
SB40AxxKNX is a KNX tactile 4 channels push button which can be configured to manage on/off commands, dimming, shutters and venetians control, scene recall and control, sequences of 3 objects, etc. Device includes a 2 stage Room Temperature Controller with integrated PI to control heating and cooling equipments, valves, 2 and 4 pipes fan coils, etc. Device has a rear connector (2 poles) configurable as digital or analog input. It's possible to connect a NTC temperature probe (eelectron codes TS01A01ACC or TS01B01ACC - not included) to have a direct temperature measurement. SB40AxxKNX has a RGB led bar on the front side in order to visualize feedbacks or other values available over the KNX bus. SB40AxxKNX is intended to be used in british box, german box or italian 2 modules box. Device is equipped with KNX communication interface.

Technical Features	
Mechanical data	• Dimensions: (H x W x D): 55 x 55 x 37 mm
Mounting	British box, German box or Italian 2 modules box
Supply	• Via bus EIB/KNX cable: 21 ÷ 32 Vdc
Rear Input - digital mode	 For free potential contacts (dry contacts) Max. length of Connecting Cables ≤ 10 m (twisted cable)
Rear input - analog mode for temperature probe	For NTC temperature probe eelectron code: • TS01A01ACC (range from -20°C to +100°C) • TS01B01ACC (range from -50°C to +60°C) • Max. length of Connecting Cable: ≤ 20 m (twisted cable)











Order Codes

SB40A01KNXPLCR

Knx switch 4 channels + Thermostat 55x55mm - Chromo - Plastic

SB40A11KNXPLBL

Knx switch 4 channels + Thermostat 55x55mm - Black - Plastic

SB40A21KNXPLWH

Knx switch 4 channels + Thermostat 55x55mm - White - Plastic

SB40A09KNXPLCR

Knx switch 4 channels + Thermostat 55x55mm - Chromo - Plastic + Linemark

SB40A19KNXPLBL

Knx switch 4 channels + Thermostat 55x55mm - Black - Plastic + Linemark

SB40A29KNXPLWH

Knx switch 4 channels + Thermostat 55x55mm - White - Plastic + Linemark

SB40A21KNX-GL10

Knx switch 4 channels + Thermostat 55x55mm - White + White glass

SB40A11KNX-GL15

Knx switch 4 channels + Thermostat 55x55mm - Black + Black glass

SB40A01KNXMT60

Knx switch 4 channels + Thermostat 55x55mm - Chromo + Alluminium

SB40A11KNX-WD50

Knx switch 4 channels + Thermostat 55x55mm - Black + Wood oak

SB40A21KNX-WD50

Knx switch 4 channels + Thermostat 55x55mm - White + Wood oak

(Order codes are referred only to switches without frames).











Chromo SB40A01KNX-PLCR

SB40A11KNX-PLBL

White SB40A21KNX-PLWH

Plastic + Linemark







Chromo SB40A09KNX-PLCR

SB40A19KNX-PLBL

White SB40A29KNX-PLWH

Glass







Metal

SB40A21KNX-GL10

SB40A11KNX-GL15

Wood





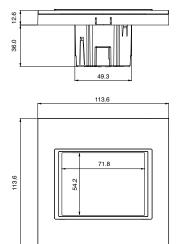
SB40A21KNX-WD50

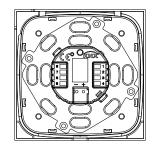
SB40A11KNX-WD50

Touch Panel 3,5"

The 3025 Touch Panel: powerful control in a distinctive shape. With a couloured display, dimming, status, values, lighting, shutters and timers are controlled and password protected when needed. Using the embedded temperature sensor, chrono or fancoil controlling functions are managed. DMX couloured Led or lights are controlled with the optional DMX interface, and load control with automatic cut off of prioritised functions is performed with the available power meter. Based on Linux® OS but Ets programmed, the 3,5" Touch Panel has Led indicator for status display and an audio signal for alarm functions and is available in three colours.

Technical Features Mechanical data • Dimensions: (H x W x D): 113 x 113 x 48 mm Mounting • British box, German box or Italian 2 or 3 modules box Supply • Via bus EIB/KNX cable: 21 ÷ 32 Vdc • Auxiliary power supply: 9 ÷ 32 Vdc







Order Codes

VS00G10KNX

Touch Panel KNX 3,5 SQUARE White Glass

VS00G11KNX

Touch Panel KNX 3,5 SQUARE Ice White Glass

VS00G30KNX

Touch Panel KNX 3,5 SQUARE Black Glass

VS00P10KNX

Touch Panel KNX 3,5 SQUARE Plexi Glass

VS00P20KNX

Touch Panel KNX 3,5 SQUARE Plexi Chromo

VS00P15KNX

Touch Panel KNX 3,5 SQUARE Plexi Black

VS00W60KNX

Touch Panel 3,5" SQUARE Metal

VS00W50KNX

Touch panel 3,5" SQUARE Oak White

VS00W51KNX

Touch panel 3,5" SQUARE Oak Black

TOUCHPANELS



Plexiglass Glass







Chromo VS00P20KNX



Black VS00P30KNX



White VS00G10KNX



Ice White VS00G11KNX



Black VS00G30KNX

Metal



Aluminium VS00M60KNX

Wood



White/Oak VS00W50KNX



Black/Oak VS00W51KNX

HomePad & MiniPad

Eelecta® HomePad and MiniPad pushbutton range of KNX devices is divided in 5 different models based on the number of switch, input and temperature sensors provided with the device.

Product has 4 (8) push buttons which can be configured to manage lights, dimmers, shutters, etc; and 4 inputs (where present) on the backside to interface free potential contacts (for example sensors, traditional buttons, etc.). It has 5 white led in the front side, each led freely configurable by ETS and 2 versions have a temperature sensor included which can be configured as a room thermostat.





Order Codes

HomePad

PB40BxxKNX

4 channels KNX

PB40CxxKNX

4 channels KNX + 4 inputs + Temperature sensor

PB80AxxKNX

8 channels KNX + Temperature sensor

PB80CxxKNX -

8 channels KNX + Temperature sensor + circular functions

MiniPad

MB40BxxKNX

4 channels KNX

MB40CxxKNX

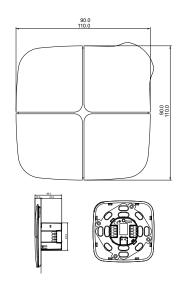
4 channels KNX + 4 inputs + Temperature sensor

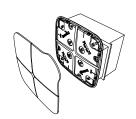
MB80AxxKNX

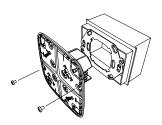
8 channels KNX + Temperature sensor

MB80CxxKNX -

8 channels KNX + Temperature sensor + circular functions










HOMEPAD-MINIPAD







HomePad









Order codes are referred to colour palette and has to be completed with functional codes. (es. PB40B3DKNX-BL)

1C - WH

1A - WH

Black Matte - Black cross 3C - BL

Chromo - Black cross 2C - CR

MiniPad



Ceramic White - Black cross 1C - WH



Ceramic White - White cross 1A - WH



Black Matte - Black cross 3C - BL



Chromo - Black cross 2C - CR

Order codes are referred to colour palette and has to be completed with functional codes. (es. MB40B3DKNX-BL)

Home Pad	
Codes	Description
PB40BxxKNX	• HomePad KNX 4 CH.
PB40CxxKNX	• HomePad KNX 4 CH. 4 IN - TS*
PB80AxxKNX	• HomePad KNX 8 CH TS*
PB80CxxKNX	HomePad KNX 8 CH TS* - Circular functions

Mini Pad	
Codes	Description
MB40BxxKNX	MiniPad KNX 4 CH.
MB40CxxKNX	• MiniPad KNX 4 CH. 4 IN - TS*
MB80AxxKNX	• MiniPad KNX 8 CH TS*
MB80CxxKNX	MiniPad KNX 8 CH TS* - Circular functions

^{*} Integrated Thermostat

MiniSwitch

1 - 2 - 4 CHANNELS

Miniswitch KNX is suitable with Eelecta and GlassPad 's frame. The range is composed by 3 models that include 1,2 or 4 channels switches with a dimension of 45x45 mm (frame not included).

Product has 1, 2 o 4 frontal led two coloured signalling (one for each channel) that can be programmed through ETS.

The switches are available in 2 different colours (white or anthracite) and the plates in 3 colours (white, silver e black).



Order Codes

WB10A30KNX

MiniSwitch 1 ch. KNX - Anthracite

WB10A10KNX

MiniSwitch 1 ch. KNX - White

WB20A30KNX

MiniSwitch 2 ch. KNX - Anthracite

WB20A10KNX

MiniSwitch 2 ch. KNX - White

WB40A30KNX

MiniSwitch 4 ch. KNX - Anthracite

WB40A10KNX

MiniSwitch 4 ch. KNX - White

(Order codes are referred only to switches without

Technical Features

Mechanical data	• Dimensions: (W x H) 45 x 45 mm (without frames)
Mounting	British box, german box or italian 2/3/4 modules
Supply	• Via bus EIB/KNX cable: 21 ÷ 32 Vdc

Socket Plate 2 Module



White SK01A01ACC



Chromo SK02A01ACC



Black Matte SK03A01ACC

Swiss Socket Plate 2 Module



White SK04A01ACC



Chromo SK04A02ACC



Black Matte SK04A03ACC

Double Socket Plate 2 Module





SK01A00ACC 2 module 60mm. frame - Black

Frame

eelecta

Touch Panel 3,5"

The Eelecta touch panel: powerful control in a distinctive shape. With a couloured display, dimming, status, values, lighting, shutters and timers are controlled and password protected when needed. Using the embedded temperature sensor, chrono or fancoil controlling functions are managed. DMX couloured Led or lights are controlled with the optional DMX interface, and load control with automatic cut off of prioritised functions is performed with the available power meter. Based on Linux® OS but Ets programmed, the 3.5" touch panel has Led indicator for status display and an audio signal for alarm functions and is available in three colours.



Order Codes

VS00E10KNX

Touch Panel KNX 3,5 + Thermostat Ceramic White

VS00E20KNX

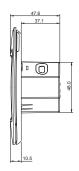
Touch Panel KNX 3,5 + Thermostat Chromo

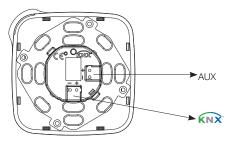
VS00E30KNX

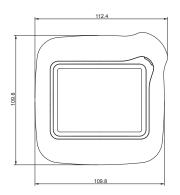
Touch Panel KNX 3,5 + Thermostat Black Matte

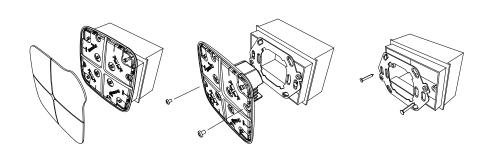
Technical Features

Mechanical data	• Dimensions: (H x W x D): 113 x 113 x 48mm
Mounting	Inwall box: 2 or 3 modules italian, german box, swissbox
Supply	 Auxiliary power supply: 9 ÷ 32 Vdc Current Consumption (Aux): 55 mA @24 Vdc Via bus EIB/KNX cable: 21 ÷ 32 Vdc









Horizone Web Server

HORIZONE is a webserver specifically engineered for supervision and monitoring of Home & Building Automation systems. Based on KNX standard and suitable for integration with Modbus standard and other technologies used in intelligent buildings, alarm systems, fire and smoke detections systems, audio/video distribution systems. Compatible with operating system Mac OS X, Microsoft Windows, Apple iOS and Google Android, the configuration and use of HORIZONE takes place directly through its web interface, which can be accessed through a the most popular browser on the market browser from any device (pc/mac, smartphone e tablet) or with free app available on iOS and Android store.



SIZES

	KNX GROUP ADDRESSES	SCENES	LOGICS	AREAS	LOADS	CAMERAS
Horizone Web Server 200 KNX group addresses	200	30	30	UNLIMITED	10	UNLIMITED
Upgrade up to 800 KNX group addresses	800	100	100	UNLIMITED	20	UNLIMITED
Upgrade up to 1400 KNX group addresses	1400	100	100	UNLIMITED	40	UNLIMITED

**On demand Horizone Upgrade over 1400 KNX group addresses

Hardware Features

Mechanical data	Dimensions: 5 DIN modules		
Supply	• Via bus EIB/KNX cable: 21 ÷ 32 Vdc		
Aux Supply	• 12 ÷ 24 Vdc • 18 mA @12 V; 110 mA @24 V		
Communication ports	 KNX RS232 (1x) Screw connector RS485 (1x) Screw connector USB 2.0 (2x) LAN (1x) RJ-45 jack (10/100 Mbps) 		

IN00B02MBS	MODBUS Module for HORIZONE WS
IN00B02BEN	BENTEL Module for HORIZONE WS
IN00B02IES	ELMO/IESS Module for HORIZONE WS
IN00B02TEC	TECNOALARM Module for HORIZONE WS
IN00B02TUT	TUTONDO Module for HORIZONE WS
IN00B02VIV	VIVALDI Module for HORIZONE WS
IN00B02VOI	VOIP Module for HORIZONE WS
IN00B02SON	SONOS Module for HORIZONE WS
IN00B02DAT	Report and Accounting Module for HORIZONE WS

Order Codes

IN00B02WEB

Web Server Horizone 200 points

IN00B03UPG

Upgrade up to 800 points

IN00B04UPG

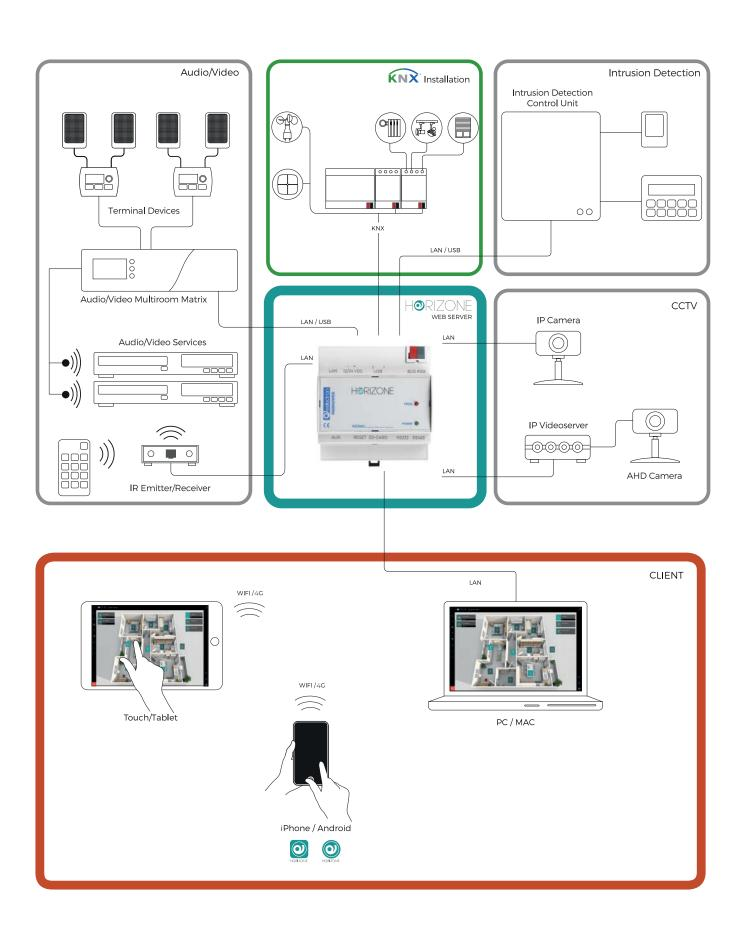
Upgrade up to 1400 points

Software Features

Standard technologies	• KNX • RS232 / RS485 / TCP
User interface	Web / HTML5 App iOS / Android
Number of clients	Unlimited
Simultaneous connections	• Up to 20
Features	Lighting HVAC Blinds / Shutters Irrigation Alarms Power consumption Load management Weather IP Camera Door intercom system (with SIP standard) Cloud services Voice control IFTTT
Advanced functions	Scenarios with parametrical wait functions Boolean logics Thresholds and values comparators Mathematical operations Scheduler Notifications Advanced logic module
Users and security	Unlimited users SSL Internet secure access



Horizone Web Server



Horizone Virtual Badge

Virtual Badge is an innovative access control system, which allows the opening of gates with your smartphone, without the need for keys or badge readers physically installed in front of each door. The management of permission of the users, and the sending of virtual access keys, is entirely manageable via app, both locally and remotely, and is therefore ideal also for unattended structures.

Virtual Badge + Horizone Server • Access Control • Home automation management • Integration of bus and technological systems • KNX • Anti-Intrusion Systems *

Every 4 room

	 Anti-intrusion Systems * Audio Systems * IP cameras * Modbus *
Room 1-4	 Horizone Web Server + Virtual Badge License + Other license if required

• Additional Virtual Badge License





Order Codes

IN00B02RAC-04

Access control module - 4 zones

IN00B02RAC-08

Access control module - 8 zones

IN00B02RAC-12

Access control module - 12 zones

IN00B02RAC-16

Access control module - 16 zones

IN00B02RAC-20

Access control module - 20 zones

IN00B02RAC-24

Access control module - 24 zones

IN00B02RAC-28

Access control module - 28 zones

IN00B02RAC-30

Access control module - 30 zones

IN00B02RAC-32

Access control module - 32 zones

IN00B02RAC-34

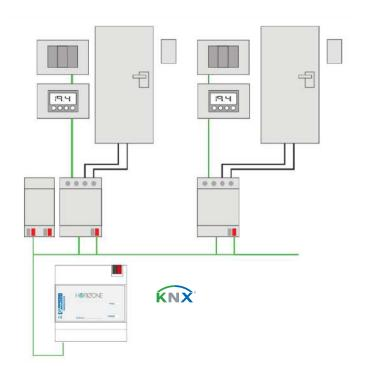
Access control module - 34 zones

IN00B02RAC-38

Access control module - 38 zones

IN00B02RAC-40

Access control module - 40 zones







^{*} For compatibility list, see technical documentation for Horizone Web Server



Horizone MINI Web Server

HORIZONE MINI is a webserver specifically engineered for supervision and monitoring of Home & Building Automation systems. Based on KNX standard and suitable for integration with Modbus standard*. Compatible with operating system Mac OS X, Microsoft Windows, Apple iOS and Google Android, the configuration and use of HORIZONE takes place directly through its web interface, which can be accessed through a the most popular browser on the market browser from any device (pc/mac, smartphone e tablet) or with free app available on iOS and Android store.

Order Codes

IN00M02WEB

Horizone MINI Web Server 200 points

*Only for Modbus energy meter

Software Features

Standard technologies	KNX (max 200 group addresses)RS485 / TCPEnergy meter USB	
User interface	Web / HTML5 App iOS / Android	
Number of clients	Unlimited	
Simultaneous connections	• Up to 20	
Features	Lighting HVAC Blinds / Shutters Irrigation Alarms Energy management Load management Weather Door intercom system (with SIP standard) SONOS Cloud services Voice control	

· Boolean logics

SchedulerProgrammable eventsNotifications

SIZES

	KNX GROUP ADDRESSES	SCENES	LOGICS	PAGES	LOADS
Horizone Web Server 200 KNX group addresses	200	30	30	12	10

Hardware Features

Dimensions	90,5 x 62 x 36 mm2 DIN rail Module
Aux Supply	12 ÷ 24 Vdc 18 mA @12 V; 110 mA @24 V
Communication ports	 KNX RS485 (1x) Screw connector USB 2.0 (1x) LAN (1x) RJ-45 jack (10/100 Mbps)

Energy Meter USB

USB ENERGY METER

Advanced functions

This is an indirect insertion single-phase energy meter for DIN rail mounting and the connection is made via USB with the Horizone webserver or Horizone Mini.

• Scenarios with parametrical wait functions

Thresholds and values comparatorsMathematical operations

Through the user interface of the web server to which it is connected, it allows monitoring of the power, voltage and current relative to the point where it is mounted. Thanks to the amperometric clamp supplied, with opening insertion, it is possible to measure any electrical phase available in the electrical panel, without having to intervene directly in the relative wiring. To work requires a free USB port on the Horizone or Horizone Mini webserver.

Order Codes

PM10M01USB

USB Energy Meter

IP Touch Panel 5"

Horizone IP Touch Panel is an Android based touch panel with a coloured 5" display in which can be installed third-party applications for the integration of different systems.

Technical Features

Dimensions:	 81x132x14 mm Inwall Box 2M – Ex. Bticino 502E Inwall Box Round 60 Diameter – Ex. Gewiss 24232 Inwall Box 3M – Ex. Bticino 503E 		
Orientation • Horizontal or Vertical			
Supply	POE (Power Over Ethernet)		
Monitor	• LCD HD IPS 5"		
Resolution	• 1280x720 px		
Color	• 16,7 Millions Colors (True Colors)		
Brightness	• 400 nits		
Touch Screen	Capacitive with multi touch & gestures support		
Speakers	High definition audio through incorporated amps - 2 W		
Microphone	Integrated – echo canceling high resolution		
Gyroscope	Auto survey orientation		
Proximity	• Integrated		
Brightness Sensor	• Integrated		
Connectivity	• LAN 100 baseIT		
Certification	CE / FCC CLASS B / FCC part15 / ROHS / WEEE		
Operating System	Android 6		

Order Codes

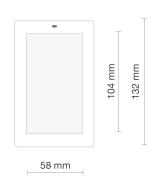
WS05H10WEB

Horizone Touch Panel 5" - Black

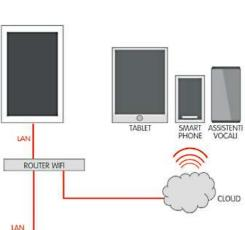
WS05H20WEB

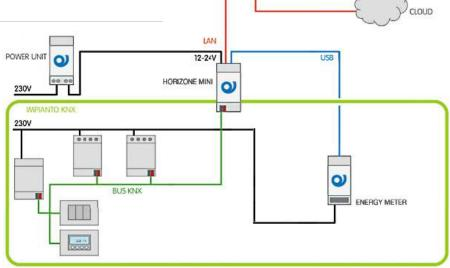
Horizone Touch Panel 5" - White





81 mm







IP Touch Panel 8"

Horizone IP Touch Panel is an Android based touch panel with a coloured 8" display in which can be installed third-party applications for the integration of different systems.

Technical Features

Dimensions:	• 224x149x16		
Orientation	Horizontal or Vertical		
Supply	POE (Power Over Ethernet)		
Туре	• LCD HD IPS 8"		
Resolution	• 1280x720 px		
Color	• 16,7 Millions Colors (True Colors)		
Brightness	• 400 nits		
Touch Screen	Capacitive with multi touch & gestures support		
Speakers	High definition audio through incorporated amps - 2 W		
Microphone	Integrated – echo canceling high resolution		
Gyroscope	Auto survey orientation		
Proximity	Integrated		
Brightness Sensor	Integrated		
Connectivity	• LAN 100 baseIT		
Certification	CE / FCC CLASS B / FCC part15 / ROHS / WEEE		
Operating System	Android 6		

POWER UNIT

230V

0000

BUS KNX

Order Codes

WS05H10WEB

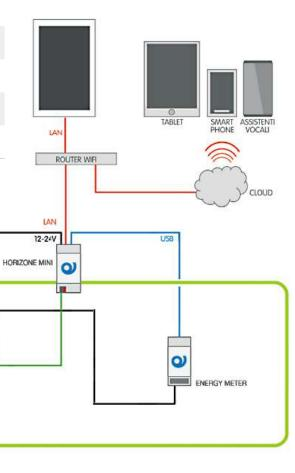
Horizone Touch Panel 8" - Black

WS05H20WEB

Horizone Touch Panel 8" - White







DOCKINGSTATION

DockingStation

iPad Air 2 / iPad Pro 9,7" & iPad mini 2 / iPad mini 4 Docking Station can hold and charge your iPad. Without any visible cables you can power your Docking Station by an inwall power supply.

Order Codes



Docking Station for iPad Air 2 / iPad Pro 9,7" Metal*

DS00A60ACC



Docking Station for iPad Air 2 / iPad Pro 9,7" Metal - Black*

DS00A62ACC



Docking Station for iPad Air 2 / iPad Pro 9,7" White*

DS00A21ACC



Docking Station for iPad Mini 2 / Mini 4 Metal* DS00B60ACC



Docking Station for iPad Mini 2 / Mini 4 Metal - Black* DS00B62ACC



Docking Station for iPad Mini 2 / iPad Mini 4 White*

DS00B21ACC



Esuite Software

ESuite software is dedicated for hotel management, for the supervision of KNX environments, access control and alarms. The software can be nterfaced with BMS. Client remote management can be done via Internet or Ethernet. The package is available with Embedded PC including 2 clients.

Technical Features

- Number of pages according to installed license.
- Number of clients according to installed license
- Up to 10 profiling groups
- Unlimited users
- Advanced ETS project data import
- Interfaced to third parties PMS







Order Codes

SW00D04KNX

eSuite interface to management systems

SW01D05KNX

Embedded PC with eSuite - up to 10 pages - 2 clients

SW02D05KNX

Embedded PC with eSuite up to 25 pages - 2 clients

SW03D05KNX

Embedded PC with eSuite up to 40 pages - 2 clients

SW04D05KNX

Embedded PC with eSuite up to 100 pages - 2 clients

SW05D05KNX

Embedded PC with eSuite up to 150 pages - 2 clients

SW06D05KNX

Embedded PC with eSuite up to 200 pages - 2 clients

SW07D05KNX

Upgrade rack PC

SW00D03KNX

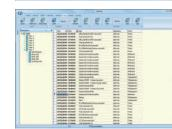
eSuite additional client

SW01T05KNX

Tunneling module











GRMS

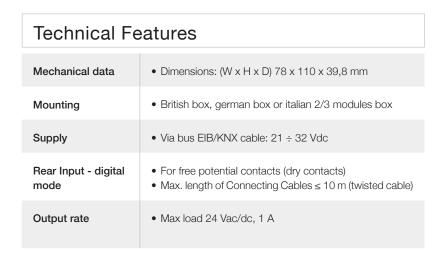
Thermostat HVAC

1 IN / 1 OUT - BASE

The TM11CxxKNX thermostat is an EIB / KNX device for controlling temperature applications in Home & Building Automation, and is characterized by the possibility of being installed on backboxes 2 or 3 modules rectangular or round.

It is available in a range of colours for the plexiglass cover and glass cover (to be ordered separately), which allow you to match the thermostat to all types of environments.

The thermostat features a large LCD for displaying the current temperature or the setpoint, fan speed, summer / winter mode and the 4 operating states. The unit is equipped with a physical ON / OFF input which can be used to interface a sensor for a window or some other devices, and an output relay to control the speed 1 of the fan coil or even a zone valve. The thermostat can also be configured for being used in combination with a switching actuator to control the three fan coil speeds. Control elements available for the user include two buttons for increasing or decreasing the setpoint temperature (current setting), and two buttons for increasing or decreasing the fan speed.





Order Codes

TM11C01KNX

Thermostat HVAC 1 IN - 1 OUT - Light gray

TM11C11KNX

Thermostat HVAC 1 IN - 1 OUT - Anthracite

TM11C21KNX

Thermostat HVAC 1 IN - 1 OUT - White

(Codes referred without glass or plexi frame).

Synchronicity

Synchronise events - Synchronise colours

Thermostat Hotel

HVAC 1 IN - BASE

The TM10DxxKNX thermostat is an EIB/KNX wall mounting device designed for HVAC applications in Home and Building installations (i.e. offices, hospitals, hotels, private houses, etc.). The device is equipped with one binary input (potential free contact) that can be used, for instance, to start/stop the HVAC units when a window has been opened (or closed) or for a general purpose usage.

The thermostat features a large LCD for displaying the current temperature or the setpoint, fan speed, summer / winter mode and the 4 operating states. The unit is equipped with a physical ON / OFF input which can be used to interface a sensor for a window or some other devices, and an output relay to control the speed 1 of the fan coil or even a zone valve. The thermostat can also be configured for being used in combination with a switching actuator to control the three fan coil speeds. Control elements available for the user include two buttons for increasing or decreasing the setpoint temperature (current setting), and two buttons for increasing or decreasing the fan speed.



Order Codes

TM10D01KNX

Thermostat Hotel HVAC 1 IN – Light Gray

TM10D11KNX

Thermostat Hotel HVAC 1 IN - Black

TM10D21KNX

Thermostat Hotel HVAC 1 IN - White

(Codes referred without glass or plexi frame).

Technical Features Mechanical data • Dimensions: (W x H x D) 78 x 110 x 39,8 mm Mounting • British box, german box or italian 2/3 modules box Supply • Via bus EIB/KNX cable: 21 ÷ 32 Vdc Rear Input - digital mode • For free potential contacts (dry contacts) • Max. length of Connecting Cables ≤ 10 m (twisted cable)

Transponder Reader

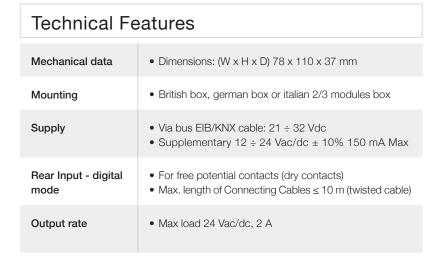
2 IN / 2 OUT - BASE

The Transponder Reader TR22AxxKNX is an EIB/KNX wall mounting device suitable to access control applications.

This device can be used in any kind of building (Hotel, Hospital, Offices, Parking, etc.) where the access control application is required. The device is equipped with two binary inputs (dry contacts) that can be used, for instance, to control the door status or other signals coming from external switches/contacts (i.e. windows, bathroom emergency alarms, etc.). The transponder reader is equipped also with two output relays which can be used for general purposes, typically to open the door or turning on the courtesy light inside the room. The product provides on the front side four LEDs in order to enlighten 4 icons to display the following states (e.g. in case of Hotel management):

- SOS reques
- Service Call (clean room, etc.)
- Client status ("Busy room" or "Do not Disturb")

The LEDs and icons can be configured in association with other alarms or events. The transponder reader can reads cards or keys at a maximum distance of 30mm from the front side.





Order Codes

TR22A01KNX

Transponder reader 2 IN - 2 OUT Light gray

TR22A11KNX

Transponder reader 2 IN - 2 OUT Anthracite

TR22A21KNX

Transponder reader 2 IN - 2 OUT White

(Codes referred without glass or plexi frame).

Transformers for Access Control

Codes	DIN	Supply	Output
PS00T10TRA	2 Mod	230 Vac	12/24 Vac 10 VA
PS00T24TRA	3 Mod	230 Vac	12/24 Vac 24 VA
PS00T40TRA	3 Mod	230 Vac	12/24 Vac 40 VA

Synchronicity

Synchronise events - Synchronise colours

Transponder Reader

WITH BELL - 2 IN / 2 OUT

The Transponder Reader TR32Ax9KNX is an EIB/KNX wall mounting device suitable to access control applications. This device can be used in any kind of building (Hotel, Hospital, Offices, Parking, etc.) where the access control application is required. The device is equipped with two binary inputs (dry contacts) that can be used, for instance, to control the door status or other signals coming from external switches/contacts (i.e. windows, bathroom emergency alarms, etc.) and with one frontal button freely configurable by ETS. The transponder reader is equipped also with two output relays which can be used for general purposes, typically to open the door or turning on the courtesy light inside the room. The product provides on the front side four LEDs in order to enlighten 4 icons to display the following states (e.g. in case of Hotel management):

• SOS request • Service Call (clean room, etc.) • Client status ("Busy room" or "Do not Disturb") The LEDs and icons can be configured in association with other alarms or events. The transponder reader can read cards or keys at a maximum distance of 30 mm from the front side.



Order Codes

TR32A09KNX

Transponder reader with bell 2 IN - 2 OUT Silver

TR32A19KNX

Transponder reader with bell 2 IN - 2 OUT Black

TR32A29KNX

Transponder reader with bell 2 IN - 2 OUT

Technical Features

Mechanical data	• Dimensions: (W x H x D) 78 x 110 x 37 mm
Mounting	British box, german box or italian 2/3 modules box
Supply	 Via bus EIB/KNX cable: 21 ÷ 32 Vdc Supplementary 12 ÷ 24 Vac/dc ± 10% 150 mA Max
Rear Input - digital mode	 For free potential contacts (dry contacts) Max. length of Connecting Cables ≤ 10 m (twisted cable)
Output rate	Max load 24 Vac/dc, 2 A

Transformers for Access Control

Codes	DIN	Supply	Output
PS00T10TRA	2 Mod	230 Vac	12/24 Vac 10 VA
PS00T24TRA	3 Mod	230 Vac	12/24 Vac 24 VA
PS00T40TRA	3 Mod	230 Vac	12/24 Vac 40 VA

Transponder Reader

EXTERNAL - 1 IN / 1 OUT - BASE

The Transponder Reader TR22AxxKNX is an EIB/KNX wall mounting device suitable to access control applications. This device can be used in any kind of building (Hotel, Hospital, Offices, Parking, etc.) where the access control application is required. The device is equipped with two binary inputs (dry contacts) that can be used, for instance, to control the door status or other signals coming from external switches/contacts (i.e. windows, bathroom emergency alarms, etc.). The transponder reader is equipped also with two output relays which can be used for general purposes, typically to open the door or turning on the courtesy light inside the room. The product provides on the front side four LEDs in order to enlighten 4 icons to display the following states (e.g. in case of Hotel management): • Access Allowed/ Not Allowed • SOS request • Service Call (clean room, etc.) • Client status ("Busy room" or "Do not Disturb") The LEDs and icons can be configured in association with other alarms or events. The transponder reader can read cards or keys at a maximum distance of 30mm from the front side. IP42 Protection class.



Order Codes

TR22A11KNX-EXT

External Transponder Reader 2 IN - 2 OUT

(Codes referred without glass or plexi frame).

Technical Features

Mechanical data	• Dimensions: (W x H x D) 78 x 110 x 39,8 mm
Mounting	British box, german box or italian 2/3 modules box
Supply	 Via bus EIB/KNX cable: 21 ÷ 32 Vdc Supplementary 12 ÷ 24 Vac/dc ± 10% 150 mA Max
Rear Input - digital mode	 For free potential contacts (dry contacts) Max. length of Connecting Cables ≤ 10 m (twisted cable)
Output rate	Max load 24 Vac/dc, 2 A

Transformers for Access Control

Codes	DIN	Supply	Output
PS00T10TRA	2 Mod	230 Vac	12/24 Vac 10 VA
PS00T24TRA	3 Mod	230 Vac	12/24 Vac 24 VA
PS00T40TRA	3 Mod	230 Vac	12/24 Vac 40 VA

Plexiglass Plate

FOR EXTERNAL TRANSPONDER READER 2 IN - 2 OUT

Plexiglass Plate for the code TR22A11KNX-EXT



Order Codes

PX15A14ACC

Plexiglass plate for External Transponder Reader 2IN - 2 OUT - Black

PX10A24ACC

Plexiglass plate for External Transponder Reader 2IN - 2 OUT - White

Synchronicity

Synchronise events - Synchronise colours

Transponder Holder

2 IN / 2 OUT - BASE

The Transponder Holder TH22AxxKNX is an EIB/KNX wall mounting device suitable to access control applications. It can be used for detecting and monitoring the presence of guests or service staff in a room. The device is equipped with two binary inputs (dry contacts) that can be used, for instance, to control the door status or other signals coming from external switches/contacts (i.e. windows, bathroom emergency alarms, etc.).

On the front of the transponder holder there is a blue light LED that is useful to help the guest to insert card in the device. Removing the card, after a programmable time, all the room services are switched off to preserve energy.



Order Codes

TH22A01KNX

Transponder Holder 2 IN - 2 OUT - Light Gray **TH22A11KNX**

Transponder Holder 2 IN - 2 OUT - Anthracit **TH22A21KNX**

Transponder Holder 2 IN - 2 OUT - White

(Codes referred without glass or plexi frame).

Technical Features

Mechanical data	• Dimensions: (W x H x D) 78 x 110 x 39,8 mm
Mounting	British box, german box or italian 2/3 modules box
Supply	 Via bus EIB/KNX cable: 21 ÷ 32 Vdc Supplementary 12 ÷ 24 Vac/dc ± 10% 150 mA Max
Rear Input - digital mode	 For free potential contacts (dry contacts) Max. length of Connecting Cables ≤ 10 m (twisted cable)
Output rate	Max load 24 Vac/dc, 2 A

Transponder Encoder



The encoder is a device that writes / reads RFID tag. The device is surface mountingin on a 3 modules special box, equipped with a USB interface that also provide the power supply. The device is provided with a driver to allow writing and reading functionality.

Order Codes

TE00A01KNX Transponder Encoder

Technical Features

Mechanical data	• Dimensions: (W x H x D) 78 x 110 x 39,8 mm
Mounting	Placed on desk
Supply	• USB port: 5 V - 150 mA
Connection	USB Connector type A

Transponder Cards and Key Holder





Dimensions and characteristics of the Card

- Complies with ISO 7810 (85.6 x 54 x 0.76 mm)
- · Possibility of serigraphy on both sides (on request)
- Dual technology version (RFID and magnetic stripe on request)

Dimensions and characteristics of Key chains

- Dimensions and Material: ABS 38 x 34 x 6 mm
- Frequency: 125 KHz-
- Temperature: from -10°C to 50°C

Order Codes

CD00A02TRC

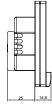
Transponder Cards Blank - 50 pcs

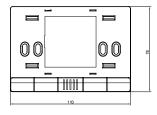
CD00A03TRC

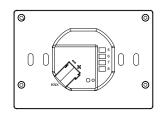
Transponder Cards Blank - 250 pcs CD00B02TRC

Transponder Keyholder - 50 pcs

Thermostat

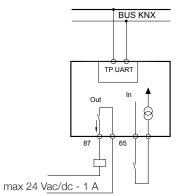




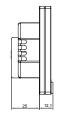


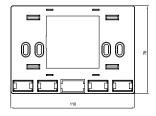
TM11C01KNX - TM11C11KNX - TM11C21KNX

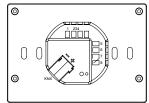
TM11C01KNX - TM11C11KNX - TM11C21KNX TM10D01KNX - TM10D11KNX - TM10D21KNX



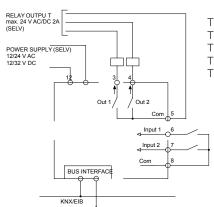
Transponder Reader & Holder







TR22A01KNX TR22A11KNX TR22A21KNX TH22A01KNX TH22A11KNX TH22A21KNX



TR22A01KNX -TR22A11KNX TR22A21KNX TH22A01KNX TH22A11KNX -TH22A21KNX

Plexiglass Range

Glass Range



Transponder reader Silver TR22A09KNX



Transponder holder Silver TH22A09KNX



Glass VT12 Oyster White



Glass VT15 Black



Transponder reader Black TR22A19KNX



Transponder holder Black TH22A19KNX



Glass VT23 Iron



Glass VT24 Gold

Transponder reader White TR22A29KNX



Transponder holder White TH22A29KNX



Customization on demand is possible for the frames (glass or plexi) for the codes TR22A and TH22A (es. Hotel Logo, number of room...).

Glass cover for the codes:

TM11CxxKNX

TM10DxxKNX

TR22AxxKNX

TH22AxxKNX

For colour order number to insert in pos. 00 See the section glass colour range



Thermostat HVAC Silver TM11C09KNX



Thermostat HVAC Hotel Silver TM10D09KNX



Thermostat HVAC Black TM11C19KNX



Thermostat HVAC Hotel Black TM10D19KNX



Icons



Customization

Hotel Logo



Thermostat HVAC White TM11C29KNX



Thermostat HVAC Hotel White TM10D29KNX



Room number

Actuators






Lighting Management
Climate Control
Dimming
Shutters Management
DALI
DMX
Sensors and Metering
System Components
Interfaces














Universal actuator 16 IN / 16 OUT with manual control Universal actuator 4 IN / 4 OUT with manual control Heating actuator 8 IN / 8 OUT with manual control

Universal actuator 16 OUT with manual control

Dimmer 2 / 4 channels x 300 W



Multi.Sensor

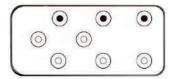
Inwall Actuator

3 IN / 2 OUT

IO32D01KNX module includes: 2 digital inputs, 1 analog input, 2 relay outputs (bistable).

Digital inputs are intended to be connected to free potential contacts and can interface sensors, conventional push buttons, etc; they can be used for on/off controls, dimming, shutter control, scene recall and control, sequences of 3 objects. Analog input, can manage one temperature probe (with On/Off threshold) or one thermostats to control heating and cooling equipments, valves, 2 and 4 pipes fan coils; etc. Analog input, alternatively to the temperature sensor, can manage a Infrared Receiver (IRX) in order to forward to the bus up to 8 functions coming from a Infrared Remote Control (IRC) with on/off commands, scenes, sequences of 2 objects, dimmers and shutters. Outputs include switching functions with timed delays, staircase functions, scene recall, lock or logic functions.







Technical Features

Mechanical data	● Dimensions: (Ø x H) 52 x 28 mm
Mounting	• Inwall
Supply	• Via bus EIB/KNX cable: 21 ÷ 32 Vdc
Input - digital mode	 For free potential contacts (dry contacts) Max. length of Connecting Cables ≤ 30 m (twisted cable)
Input - analog mode for temperature probe	 For NTC temperature probe eelectron code: TS01A01ACC (range from -20°C to +100°C) TS01B01ACC (range from -50°C to +60°C) Max. length of Connecting Cable: ≤ 20 m (twisted cable)
Input - analog mode for Infrared Receiver (IRX)	 These accessories must be used: IR01A01ACC (IRX with cable and connector) RC80A01IRC (IR remote control 8 channels)
Output rate	 10 A cos φ 1 - 230 Vac Max capacitance @230 V: 21 μF 5.000 cycles Incandescent lamps max load: 1500 W 50.000 cycles Fluorescent lamps max load: 6 x18 W 25.000 cycles Halogen lamps max load: 500 W 50.000 cycles Gas discharge lamps max load: 200 W 25.000 cycles

Order Codes

IO32D01KNX

Inwall Actuator 3 IN / 2 OUT

IR00A01ACC

IRX Cabling

RC80A01IRC

IRC Device

4 IN / 4 OUT PLUS

Device IO04F01KNX is a DIN rail EIB / KNX actuators with 4 relay outputs that can be configured as:

- 4 outputs for light / load control
- 4 channels for valve in PWM (solenoid actuators)
- 2 channels for roller shutter / venetian control
- 2 channels for 3-point valve control
- 1 fan coil actuators 2-pipes

The device also includes 4 inputs that can be connected to pushbuttons, switches, or be configured as outputs to activate individual signalling LEDs (eelectron code LD00A01ACC / LD00A11ACC) and can be used for on / off, dimming, shutters or venetian blinds / scenarios, sequences, step-by-step commands, etc. 4 inputs (of the 16) are configurable as analogue for the connection of NTC temperature probes (see probes eelectron code TS00A01ACC / TS00B01ACC) with which to send 4 temperature measurements on the bus and manage a simple on / off controls (e.g. thermo furniture).

It is also possible to enable 4 complete thermostat modules; each thermostat module manages 2 stages with integrated PI controller for driving heating and cooling equipment, valves, 2 and 4-pipe fan coils, etc.

Version IO04F01KNX-SD includes a microSD card reader includes a microSD card with which you can save the programming of the device to be able to restore it on an identical device in order to avoid programming in field or to allow a fast restore in case of failure.



Technical Features

Mechanical data	Dimensions: 4 DIN modules
Supply	• Via bus EIB/KNX cable: 21 ÷ 32 Vdc
Input - digital mode	 For free potential contacts (dry contacts) Max. length of Connecting Cables ≤ 30 m (twisted cable)
Input - analog mode for temperature probe	 For NTC temperature probe eelectron code: TS01A01ACC (range from -20°C to +100°C) TS01B01ACC (range from -50°C to +60°C) Max. length of Connecting Cable: ≤ 20 m (twisted cable)
Output rate	 16 A cos φ 1 - 230 Vac 8 A cos φ 0.6 - 230 Vac Max current relay output: 16 A/16 AX (140 μF) Max peak current: 165 A / 20 ms Incandescent lamps: max 10 A Motors e motor reduction units: max 10 A Fluorescent lamps (max 140 μF) max 3 A (700 W) Electronic ballast: max 6 A LED's lamps drivers: always check that the maximum peak current drawn by led power supply is lower than maximum peak current allowed for the relay

Order Codes

IO04F01KNX

Universal Actuator 4 IN / 4 OUT Plus

IO04F01KNX-SD

Universal Actuator 4 IN / 4 OUT + SD Card

8 IN / 8 OUT PLUS

Device IO08F01KNX is a DIN rail EIB / KNX actuators with 8 relay outputs that can be configured as:

- 8 outputs for light / load control
- 8 channels for valve in PWM (solenoid actuators)
- 4 channels for roller shutter / venetian control
- 4 channels for 3-point valve control
- 2 fan coil actuators 2-pipes

It is also possible to combine 2 or 3 relays with logic interlock for 4-pipe / 3-speed fan coil control or combine groups of relays (up to 8) for special function using logic interlock.

The device also includes 8 inputs that can be connected to pushbuttons, switches, or be configured as outputs to activate individual signalling LEDs (eelectron code LD00A01ACC / LD00A11ACC) and can be used for on / off, dimming, shutters or venetian blinds / scenarios, sequences, step-by-step commands, etc. 4 inputs (of the 8) are configurable as analogue for the connection of NTC temperature probes (see probes eelectron code TS00A01ACC / TS00B01ACC) with which to send 4 temperature measurements on the bus and manage a simple on / off controls (e.g. thermo furniture).

It is also possible to enable 2 complete thermostat modules; each thermostat module manages 2 stages with integrated PI controller for driving heating and cooling equipment, valves, 2 and 4-pipe fan coils, etc.

Version IO08F01KNX-SD includes a microSD card reader includes a microSD card with which you can save the programming of the device to be able to restore it on an identical device in order to avoid programming in field or to allow a fast restore in case of failure.



Technical Features

Toommour roataroo		
Mechanical data	Dimensions: 4 DIN modules	
Supply	• Via bus EIB/KNX cable: 21 ÷ 32 Vdc	
Input - digital mode	 For free potential contacts (dry contacts) Max. length of Connecting Cables ≤ 30 m (twisted cable) 	
Input - analog mode for temperature probe	 For NTC temperature probe eelectron code: TS01A01ACC (range from -20°C to +100°C) TS01B01ACC (range from -50°C to +60°C) Max. length of Connecting Cable: ≤ 20 m (twisted cable) 	
Output rate	 16 A cos φ 1 - 230 Vac 8 A cos φ 0.6 - 230 Vac Max current relay output: 16 A/16 AX (140 μF) Max peak current: 165 A / 20 ms Incandescent lamps: max 10 A Motors e motor reduction units: max 10 A Fluorescent lamps (max 140 μF) max 3 A (700 W) Electronic ballast: max 6 A LED's lamps drivers: always check that the maximum peak current drawn by led power supply is lower than maximum peak current allowed for the relay 	

Order Codes

IO08F01KNX

Universal Actuator 8 IN / 8 OUT Plus

IO08F01KNX-SD

Universal Actuator 8 IN / 8 OUT + SD Card

16 IN / 16 OUT PLUS

Device IO16F01KNX is a DIN rail EIB / KNX actuators with 16 relay outputs that can be configured as:

- 16 outputs for light / load control
- 16 channels for valve in PWM (solenoid actuators)
- 8 channels for roller shutter / venetian control
- 8 channels for 3-point valve control
- 4 fan coil actuators 2-pipes

It is also possible to combine 2 or 3 relays with logic interlock for 4-pipe / 3-speed fan coil control or combine groups of relays (up to 8) for special function using logic interlock .

The device also includes 16 inputs that can be connected to pushbuttons, switches, or be configured as outputs to activate individual signalling LEDs (eelectron code LD00A01ACC / LD00A11ACC) and can be used for on / off, dimming, shutters or venetian blinds / scenarios, sequences, step-by-step commands, etc. 4 inputs (of the 16) are configurable as analogue for the connection of NTC temperature probes (see probes eelectron code TS00A01ACC / TS00B01ACC) with which to send 4 temperature measurements on the bus and manage a simple on / off controls (e.g. thermo furniture). It is also possible to enable 2 complete thermostat modules if inputs $3 \div 8$ and $11 \div 16$ are not used; each thermostat module manages 2 stages with integrated PI controller for driving heating and cooling equipment, valves, 2 and 4-pipe fan coils, etc.

Version IO16F01KNX-SD includes a microSD card reade rincludes a microSD card reader with which you can save the programming of the device to be able to restore it on an identical device in order to avoid programming in field or to allow a fast restore in case of failure.



Technical Features

Mechanical data	Dimensions: 4 DIN modules
Supply	• Via bus EIB/KNX cable: 21 ÷ 32 Vdc
Input - digital mode	 For free potential contacts (dry contacts) Max. length of Connecting Cables ≤ 30 m (twisted cable)
Input - analog mode for temperature probe	 For NTC temperature probe eelectron code: TS01A01ACC (range from -20°C to +100°C) TS01B01ACC (range from -50°C to +60°C) Max. length of Connecting Cable: ≤ 20 m (twisted cable)
Output rate	 16 A cos φ 1 - 230 Vac 8 A cos φ 0.6 - 230 Vac Max current relay output: 16 A/16 AX (140 μF) Max peak current: 165 A / 20 ms Incandescent lamps: max 10 A Motors e motor reduction units: max 10 A Fluorescent lamps (max 140 μF) max 3 A (700 W) Electronic ballast: max 6 A LED's lamps drivers: always check that the maximum peak current drawn by led power supply is lower than maximum peak current allowed for the relay

Order Codes

IO16F01KNX

Universal Actuator 16 IN / 16 OUT Plus

IO16F01KNX-SD

Universal Actuator 16 IN / 16 OUT + SD Card

Module 16 Digital Inputs

16 IN

Device 16 Input Module BI16F01KNX is an EIB/ KNX DIN rail mounting device useful to interface commands (e.g. push buttons) for any kind of applications. The device is equipped with 16 binary inputs. Inputs can be connected to conventional switching devices (potential free), e.g. push buttons, switches, floating contacts, for switching functions with pulse edge evaluation (e.g. rising or falling edge, toggle...).

Inputs can be configured with ETS SW as output to drive Leds. Inputs can be used for on/off commands, dimming, shutter control, scene recall and control; outputs include switching function, scene recall and control logic function.

Device is equipped with KNX communication interface.



Technical Features

Mechanical data	Dimensions: 8 DIN modules
Supply	 Via bus EIB/KNX cable: 21 ÷ 32 Vdc Auxiliary supply: 230 Vac
Input - digital mode	 For free potential contacts (dry contacts) Max. length of Connecting Cables ≤ 100 m (twisted cable)

Order Codes

BI16F01KNX Din Module 16 Digital Inputs

4 OUT - PLUS

Device BO04F01KNX is a DIN rail EIB / KNX actuators with 4 relay outputs that can be configured as:

- 4 outputs for light / load control
- 4 channels for valve in PWM (solenoid actuators)
- 2 channels for roller shutter / venetian control
- 2 channels for 3-point valve control
- 1 fan coil actuators 2-pipes

Version BO04F01KNX-SD includes a microSD card reader with which you can save the programming of the device to be able to restore it on an identical device in order to avoid programming in field or to allow a fast restore in case of failure.



Technical Features

Mechanical data	Dimensions: 4 DIN modules
Supply	• Via bus EIB/KNX cable: 21 ÷ 32 Vdc
Output rate	 16 A cos φ 1 - 230 Vac 8 A cos φ 0.6 - 230 Vac Max current relay output: 16 A/16 AX (140 μF) Max peak current: 165 A / 20 ms Incandescent lamps: max 10 A Motors e motor reduction units: max 10 A Fluorescent lamps (max 140 μF) max 3 A (700 W) Electronic ballast: max 6 A LED's lamps drivers: always check that the maximum peak current drawn by led power supply is lower than maximum peak current allowed for the relay

Order Codes

BO04F01KNX

Universal Actuator 4 OUT Plus

BO04F01KNX - SD

Universal Actuator 4 OUT + SD Card

OUTPUTS

Universal Actuator

8 OUT - PLUS

Device BO08F01KNX is a DIN rail EIB / KNX actuators with 8 relay outputs that can be configured as:

- 8 outputs for light / load control
- 8 channels for valve in PWM (solenoid actuators)
- 4 channels for roller shutter / venetian control
- 4 channels for 3-point valve control
- 2 fan coil actuators 2-pipes

It is also possible to combine 2 or 3 relays with logic interlock for 4-pipe $\!\!/$ 3-speed fan coil control or combine groups of relays (up to 8) for special function using logic interlock .

Version BO08F01KNX-SD includes a microSD card reader with which you can save the programming of the device to be able to restore it on an identical device in order to avoid programming in field or to allow a fast restore in case of failure.



Technical Features

Mechanical data	Dimensions: 4 DIN modules
Supply	• Via bus EIB/KNX cable: 21 ÷ 32 Vdc
Output rate	 16 A cos φ 1 - 230 Vac 8 A cos φ 0.6 - 230 Vac Max current relay output: 16 A/16 AX (140 μF) Max peak current: 165 A / 20 ms Incandescent lamps: max 10 A Motors e motor reduction units: max 10 A Fluorescent lamps (max 140 μF) max 3 A (700 W) Electronic ballast: max 6 A LED's lamps drivers: always check that the maximum peak current drawn by led power supply is lower than maximum peak current allowed for the relay

Order Codes

BO08F01KNX

Universal Actuator 8 OUT Plus

BO08F01KNX - SD

Universal Actuator 8 OUT + SD Card

16 OUT - PLUS

Device BO16F01KNX is a DIN rail EIB / KNX actuators with 16 relay outputs that can be configured as:

- 16 outputs for light / load control
- 16 channels for valve in PWM (solenoid actuators)
- 8 channels for roller shutter / venetian control
- 8 channels for 3-point valve control
- 4 fan coil actuators 2-pipes

It is also possible to combine 2 or 3 relays with logic interlock for 4-pipe $\!\!/$ 3-speed fan coil control or combine groups of relays (up to 8) for special function using logic interlock .

Version BO16F01KNX-SD includes a microSD Card reader includes a microSD card reader with which you can save the programming of the device to be able to restore it on an identical device in order to avoid programming in field or to allow a fast restore in case of failure.



Technical Features

Mechanical data Supply	Dimensions: 8 DIN modulesVia bus EIB/KNX cable: 21 ÷ 32 Vdc
Output rate	 16 A cos φ 1 - 230 Vac 8 A cos φ 0.6 - 230 Vac Max current relay output: 16 A/16 AX (140 μF) Max peak current: 165 A / 20 ms Incandescent lamps: max 10 A Motors e motor reduction units: max 10 A Fluorescent lamps (max 140 μF) max 3 A (700 W) Electronic ballast: max 6 A LED's lamps drivers: always check that the maximum peak current drawn by led power supply is lower than maximum peak current allowed for the relay

Order Codes

BO16F01KNX

Universal Actuator 16 OUT Plus

BO16F01KNX - SD

Universal Actuator 16 OUT + SD Card

OUTPUTS

Universal Actuator

12 OUT - MANUAL CONTROL

BO12B01KNX is a Din Rail 12 output 16 A actuator and can be used to:

- Control up to 12 independent loads / lights
- Control up to 6 independent blind / roller shutters with mechanical end position Device is intended to be installed on DIN rail.



Technical Features

10011110411100		
Mechanical data	Dimensions: 9 DIN modules	
Supply	• Via bus EIB/KNX cable: 21 ÷ 32 Vdc	
Output rate	 16 A cos φ 1 - 230 Vac 8 A cos φ 0.6 - 230 Vac Max current relay output: 16 A/16 AX (140 μF) Max peak current: 165 A / 20 ms Incandescent lamps: max 10 A Motors e motor reduction units: max 10 A Fluorescent lamps (max 140 μF) max 3 A (700 W) Electronic ballast: max 6 A LED's lamps drivers: always check that the maximum peak current drawn by led power supply is lower than maximum peak current allowed for the relay 	

Order Codes

BO12B01KNX

Universal Actuator 12 OUT - Manual control

Universal **Dimmer**

1 CHANNEL 700 W - MASTER AND SLAVE

DM01D01KNX is a KNX power dimmer 1-channel acting as a Master Dimmer to which you can connect up to two Slave Modules (cod. DM01D01ACC) with identical characteristics to the Master power dimmer and connected to it by a local two wires bus.

Dimmer DM01D01KNX can be used in one of the followingconfigurations: Trailing Edge: The dimmer turns off part of the final part of the waveform of the input voltage resulting in reduced lamp output. This load regulation is used for resistive or capacitive loads (typically halogen lamps with electronic transformer or incandescent lamps).

Leading Edge: The dimmer turns off part of the initial part of the waveform of the input voltage, resulting in reduced lamp output. This load regulation is used for inductive loads (typically ferromagnetic transformers or toroidal).

The three channels are independent and can therefore operate on different phases of the same three phase systems respecting the limit of 230 Vac between phase and neutral.





Technical Features

Mechanical data	Dimensions: 4 DIN modules
Supply	 Via bus EIB/KNX cable: 21 ÷ 32 Vdc Input power supply: 230 Vac 50/60 Hz
Connections	 Power supply & load cable: max 2,5 mm² Local bus length: max 2 m between 2 modules
Output rate	 Incandescent or halogen lamps: 20-700 W Ferromagnetic transformer 20-700 VA Electronic transformer: 20-700 VA Dimmable LED Lamps: Max 160 W Compact flouorescent lamps (ESL/CFL): Max 160 W

Order Codes

DM01D01KNX

Universal Dimmer 1 Channel 700 W Master

DM01D01ACC

Universal Dimmer 1 Channel 700 W Slave

Universal **Dimmer**

2 CHANNELS X 300 W

DM02A02KNX is a KNX universal power dimmer 2 channels with automatic identification of load type and with settable parameters to optimize control of different lamps like LED, incandescent and halogen, CFL dimmable lights, low voltage lamps with electronic or ferromagnetic transformer.

The 2 channels can be used independently or combined in pair to drive higher power loads; always respect the maximum power values indicated in the table of this instruction sheet and check in the handbook how to configure the outputs as combined in ETS. To define the maximum load and in particular the maximum number of lamps that can be connected, the DimmerLoadTester software is available; with it is possible to analyze the peak absorption of a single lamp and calculate the maximum number of lamps that can be connected.

Load control is possible in leading and trailing edge.



Technical Features

Mechanical data	• Dimensions: 4 DIN modules	Dimensions: 4 DIN modules	
Supply	 Via bus EIB/KNX cable: 21 ÷ 32 Vdc Input power supply: 230 Vac 50/60 Hz 		
Output rate		Single	Paired
	Incandescent or halogen lamps (230 V~ 50/60 Hz) 300 W 600 W RC LIN	300 W	600 W
	Ferromagnetic transformer (Halogen lamps 12/24 V ~ 50/60 Hz) 200 VA 400 VA L (1) LIN	200 VA	400 VA
	Electronic transformers (Halogen lamps 12/24 V ~ 50/60 Hz)	60 VA	100 VA
	Dimmable LED lamps (230 V~ 50/60 Hz) - L	60 W	100 W
	Dimmable LED lamps (230 V~ 50/60 Hz) - RC	120 W	200 W
	Compact Fluorescent Lamps (ESL/CFL)	60 W	100 W

Order Codes

DM02A02KNX

Universal DIN Dimmer 2 Channels x 300 W

Universal **Dimmer**

4 CHANNELS X 300 W

DM04A02KNX is a KNX universal power dimmer 4-channels with automatic identification of load type and with settable parameters to optimize control of different lamps like LED, incandescent and halogen, CFL dimmable lights, low voltage lamps with electronic or ferromagnetic transformer.

The 4 channels can be used independently or combined in pair (1+2 and 3+4) to drive higher power loads; always respect the maximum power values indicated in the table of this instruction sheet and check in the handbook how to configure the outputs as combined in ETS. To define the maximum load and in particular the maximum number of lamps that can be connected, the DimmerLoadTester software is available; with it is possible to analyze the peak absorption of a single lamp and calculate the maximum number of lamps that can be connected.

Load control is possible in leading and trailing edge.



Technical Features

recrimical realures			
Mechanical data	Dimensions: 8 DIN modules		
Supply	 Via bus EIB/KNX cable: 21 ÷ 32 Vdc Input power supply: 230 Vac 50/60 Hz 		
Output rate		Single	Paired
	Incandescent or halogen lamps (230 V~ 50/60 Hz) 300 W 600 W RC LIN	300 W	600 W
	Ferromagnetic transformer (Halogen lamps 12/24 V ~ 50/60 Hz) 200 VA 400 VA L (1) LIN	200 VA	400 VA
	Electronic transformers (Halogen lamps 12/24 V ~ 50/60 Hz)	60 VA	100 VA
	Dimmable LED lamps (230 V~ 50/60 Hz) - L	60 W	100 W
	Dimmable LED lamps (230 V~ 50/60 Hz) - RC	120 W	200 W
	Compact Fluorescent Lamps (ESL/CFL)	60 W	100 W

Order Codes

DM04A02KNX

Universal DIN Dimmer 4 Channels x 300 W

DIMMER

Led **Dimmer**

CV 4 CHANNELS KNX

DL04A01KNX is a dimming actuator for LED in DC with constant voltage (CV). The device allows to drive 4 independent channels or 1 RGB channel and 1 single color channel or 1 channel RGBW. Module can be powered from 12 to 48 Vdc and consequently can manage the outputs (LED strips) with voltage from 12 to 48 Vdc. The device includes a 16 A relay, suitable for switching capacitive loads, that allows a complete shutdown of the external power supply when all loads are switched off (for example at night) ensuring the maximization of the energy saving.

Available functions include block, logic, scenes, color sequences, etc. Device is equipped with KNX communication interface.



Technical Features

reenmean catalog	
Mechanical data	Dimensions: 4 DIN modules
Supply	 From KNX bus 21 ÷ 32 Vdc SELV AUX input to supply LED's : 12 ÷ 48 Vdc ± 10% Current Consumption ≤16 A
Output rate	Max output for each channel: 4 APWM frequency: 200 / 260 / 400 Hz
Hardware protection	 Over current Over temperature Reverse Polarity

Order Codes

DL04A01KNX

Led Dimmer CV 4 Channels KNX

Dimmer

4 CHANNELS X 1-10 V

DM04D01KNX is a KNX 4 channel dimmer with switching and brightness setting for lamps with operating devices with 1-10 V interface.

- Manual switching of the relays is independent of the Bus
- Switching of capacitive loads and the resulting high switchon currents
- Flexible assignment of control inputs to switching outputs, e.g. to control RGBW lamps
- Operation of the switching outputs as a switching actuator
- Connection of various external conductors
- No additional power supply necessary
- Feedback of switching state and brightness value
- Switch position display
- Burnin function for fluorescent lamps
- Switchon and dimming behaviour can be set
- Time functions: switchon delay, switchoff, delay, staircase lighting timer with runon time
- Integration into light scenes
- Operating hours counter



Technical Features

Mechanical data	Dimensions: 4 DIN modules
Supply	• Via bus EIB/KNX cable: 21 ÷ 32 Vdc
Output rate	 Fluorescent lamps 16 AX Minimum switching current 100 mA Switch on current 150 μs 600 A Switch on current 600 μs 300 A Ohmic load 3680 W Capacitive load 16 A / 200 μF Incandescent lamps 3680 W HV halogen lamps with inductive transformer 2000 VA LV halogen lamps with Tronic transformer 2500 W Fluorescent lamps T5/T8 uncompensated 3680 W Parallel compensated 2500 W / 200 μF Twinlamp circuit 3680 W / 200 μF Compact fluorescent lamps uncompensated 3680 W Parallel compensated 2500 W / 200 μF Mercury vapour lamps uncompensated 3680 W Parallel compensated 3680 W / 200 μF

Order Codes

DM04D01KNX

4 Channels x 1-10 V

Valves / Loads Actuator

8 IN / 4 + 4 OUT

The HA88B01KNX device is EIB/KNX DIN rail actuator with 16 A - 230 Vac relay outputs; the device also include inputs for dry contacts (potential-free).

The outputs can be configured as:

- 4 outputs for light / load control
- 8 (4) channels for valve control in ON / OFF or PWM
- 4 (2) channels for 3-points valve control
- 1 fan coil actuators 2-pipes with 3 speeds
- 1 fan coil actuators 4-pipes with 3 speeds

Inputs from 1 to 4 can be configured as outputs to activate single signaling LEDs (see eelectron leds code LD00A01ACC / LD00A11ACC) or can be configured as analogue inputs for the connection of NTC temperature probes (see eelectron probes code TS00A01ACC / TS00B01ACC) with which to send 4 temperature measurements on the bus or to manage 4 complete thermostat modules.

Each thermostat module manages 2 stages with an integrated PI controller for controlling heating and cooling equipment, valves, 2 and 4 pipe fan coils, etc. Additional 4 thermostat modules are available in the device for a total of 8. Moreover, 4 logic blocks are available to implement simple expressions with logical/threshold operator or complex expressions with algebraic and conditional operators; It's possible to use predefined algorithms as proportional controls of temperature and humidity or dew point calculation. Device is equipped with KNX communication interface and is intended for installation on DIN rail in LV distribution cabinets.



Technical Features

recrimical realures	
Mechanical data	Dimensions: 4 DIN modules
Supply	• Via bus EIB/KNX cable: 21 ÷ 32 Vdc
Input - digital mode	 For free potential contacts (dry contacts) Max. length of Connecting Cables ≤ 30 m (twisted cable)
Input - analog mode for temperature probe	For NTC temperature probe eelectron code: • TS01A01ACC (range from -20°C to +100°C) • TS01B01ACC (range from -50°C to +60°C) • Max. length of Connecting Cable: ≤ 30 m (twisted cable)
Output rate - triac	• 24 ÷ 230 Vac 50/60 Hz
Output rate - relay	 16 A cos φ 1 - 230 Vac 8 A cos φ 0.6 - 230 Vac Max current relay output: 16 A/16 AX (140 μF) Max peak current: 165 A / 20 ms Incandescent lamps: max 10 A Motors e motor reduction units: max 10 A Fluorescent lamps (max 140 μF) max 3A (700 W) Electronic ballast: max 6 A LED's lamps drivers: always check that the maximum peak current drawn by led power supply is lower

than maximum peak current allowed for the relay

Order Codes

HA88B01KNX Valves / Loads Actuator 8 IN / 4 + 4 OUT

Fan Coil Controller

Universal Fancoil Controller 0-10 V

The TC57A01KNX device is a DIN rail EIB / KNX actuator for fan coil control with 3 x 0-10 V outputs and 3x16 A relays. Two 0-10 V outputs are dedicated to proportional valves, variable fan speeds can be controlled with a third 0-10 V output or with 3 relays on board. If the 3 relays are not used for speeds, they can switch lights or other loads. An analogue input is also available for reading 0-10 V or 4-20 mA signals in order to interface temperature, humidity or $\rm CO_2$ probes; the third 0-10 V output can also be configured as analog input. Five digital inputs are available for dry contact reading for the connection of buttons, window contacts, alarms; Two inputs can be connected to NTC temperature probes (eelectron codes TS00A01ACC and TS00B01ACC).

The internal logic can manage a 2-4 tube fan coil with an internal 2-stage PI algorithm. A sophisticated parameterization allows its use in modern systems that require a differentiation of the behaviour between speed and valves (independent regulation differentials), ventilation to avoid air stratification, logics for efficient maintenance of comfort and energy saving.



Technical Features

general purpose

Mechanical data	Dimensions: 6 DIN modules
Supply	• Via bus EIB/KNX cable: 21 ÷ 32 Vdc
Input - digital mode	 For free potential contacts (dry contacts) Max. length of Connecting Cables ≤ 30 m (twisted cable)
Input - analog mode for temperature probe	For NTC temperature probe eelectron code: • TS01A01ACC (range from -20°C to +100°C) • TS01B01ACC (range from -50°C to +60°C) • Max. length of Connecting Cable: ≤ 30m (twisted cable)
Input - analog mode for general purpose	• 0 - 10 V / 4 - 20 mA
Output rate - relay	 16 A cos φ 1 - 230 Vac 8 A cos φ 0.6 - 230 Vac Resistive load: max 16 A Incandescent lamps: max 8 A Fluorescent lamps (max 140 μF) max 3 A (700 W)
Output rate - analog mode for	• 0 - 10 V, max 2.5 mA

Order Codes

TC57A01KNX

Fan Coil Controller 0-10 V

Fan Coil Controller

0-10 V

The Fan Coil Unit Controller is used to control fan coil units, floor heating or switch actuators. Depending on the design of the device, fan coil units are used in 2-pipe or 4- pipe systems. It controls up to 3 fan speeds (Relay or 0- 10V outputs) as well as heating or cooling valves (Proportional or electrothermal valve) respectively. The mode of control is based on two-step control or a time- discrete PI controller with setpoint/actual value comparison. The valves and the fan can be regulated directly by devices via the closed loop of this controller. When the Fan Coil Unit Controller is used in floor heating, it can control up to seven channel. All of the floor heating channel control is used a time-discrete PI controller with setpoint / actual value comparison.



Technical Features

Mechanical data	Dimensions: 4 DIN Modules
Supply	• Via bus EIB/KNX cable: 21 ÷ 32 Vdc
Input - analog mode for temperature probe	 Digital sensor / max 7 sensors / max cable lenght 50 m For digital temperature probe eelectron code: TS01F01ACC
Output rate - relay	• 10 A cos φ 1 - 230 Vac
Output rate - analog mode for general purpose	0-10 Vdc 10 mA for each channel

Order Codes

TC17B01KNX

Fan Coil controller 0-10 V

Heating Actuator

4 IN / 4 OUT

The HA04A01KNX device is a EIB/KNX DIN rail actuators for electrothermal valves with 4 Triac outputs at $24 \div 230$ Vac; the devices include 4 inputs for dry (potential-free) contacts. The outputs can be configured as:

- 4 channels for valve control in ON / OFF or PWM
- 2 channels for 3-points valve control

Inputs can be connected to buttons or switches (potential-free) and can be used for on / off commands, dimming, shutters or blinds / scenarios, sequences, step commands, etc. Inputs from 1 to 4 can be configured as outputs to activate single signaling LEDs (see eelectron leds code LD00A01ACC / LD00A11ACC) or can be configured as analogue inputs for the connection of NTC temperature probes (see eelectron probes code TS00A01ACC / TS00B01ACC) with which to send 4 temperature measurements on the bus or to manage 4 complete thermostat modules. Each thermostat module manages 2 stages with an integrated PI controller for controlling heating and cooling equipment, valves, 2 and 4 pipe fan coils, etc. Additional 4 thermostat modules are available in the device for a total of 8. Moreover, 8 logic blocks are available to implement simple expressions with logical/threshold operator or complex expressions with algebraic and conditional operators; It's possible to use predefined algorithms as proportional controls of temperature and humidity or dew point calculation.

Device is equipped with KNX communication interface and is intended for installation on DIN rail in LV distribution cabinets.



Technical Features

Mechanical data	Dimensions: 4 DIN Modules	
Supply	• Via bus EIB/KNX cable: 21 ÷ 32 Vdc	
Input - digital mode	 For free potential contacts (dry contacts) Max. length of Connecting Cables ≤ 30 m (twisted cable) 	
Input - analog mode for temperature probe	For NTC temperature probe eelectron code: • TS01A01ACC (range from -20°C to +100°C) • TS01B01ACC (range from -50°C to +60°C) • Max. length of Connecting Cable: ≤ 30 m (twisted cable)	
Output rate - triac	• 24 ÷ 230 Vac 50/60 Hz	

Order Codes

HA04A01KNX

Actuator for Electrothermal Valves 4 Inputs / 4 Outputs

Heating Actuator

8 IN / 8 OUT

The HA08A01KNX device is a EIB/KNX DIN rail actuators for electrothermal valves with 8 Triac outputs at $24 \div 230$ Vac; the devices include 8 inputs for dry (potential-free) contacts. The outputs can be configured as:

- 8 channels for valve control in ON / OFF or PWM
- 4 channels for 3-points valve control

Inputs can be connected to buttons or switches (potential-free) and can be used for on / off commands, dimming, shutters or blinds / scenarios, sequences, step commands, etc. Inputs from 1 to 4 can be configured as outputs to activate single signaling LEDs (see eelectron leds code LD00A01ACC / LD00A11ACC) or can be configured as analogue inputs for the connection of NTC temperature probes (see eelectron probes code TS00A01ACC / TS00B01ACC) with which to send 4 temperature measurements on the bus or to manage 4 complete thermostat modules. Each thermostat module manages 2 stages with an integrated PI controller for controlling heating and cooling equipment, valves, 2 and 4 pipe fan coils, etc. Additional 4 thermostat modules are available in the device for a total of 8. Moreover, 8 logic blocks are available to implement simple expressions with logical/threshold operator or complex expressions with algebraic and conditional operators; It's possible to use predefined algorithms as proportional controls of temperature and humidity or dew point calculation.

Device is equipped with KNX communication interface and is intended for installation on DIN rail in LV distribution cabinets.



Technical Features

Mechanical data	Dimensions: 4 DIN Modules
Supply	• Via bus EIB/KNX cable: 21 ÷ 32 Vdc
Input - digital mode	 For free potential contacts (dry contacts) Max. length of Connecting Cables ≤ 30 m (twisted cable)
Input - analog mode for temperature probe	For NTC temperature probe eelectron code: • TS01A01ACC (range from -20°C to +100°C) • TS01B01ACC (range from -50°C to +60°C) • Max. length of Connecting Cable: ≤ 30 m (twisted cable)
Output rate - triac	• 24 ÷ 230 Vac 50/60 Hz

Order Codes

HA08A01KNX

Actuator for Electrothermal Valves 8 Inputs / 8 Outputs

Push Button Interface

2 IN - 2 OUT LED / 4 IN - 4 OUT LED / 6 IN - 2 OUT LED

The device is dedicated to interface dry contacts with 2,4 or 6 input channels, such as sensors, conventional push buttons and 2 or 4 low voltage/current output channels to drive LED signal indicator lamps. These devices are extremely compact size (only 34 x 34 x 11 mm) and can also be used in installations where the inwall space available is reduced.

The digital inputs can interface sensors, traditional buttons, etc; the 4 low-voltage output channels can drive LEDs for synoptic panels or switches. Outputs can drive low voltage LED; if possible use high-efficiency LED Eelectron cod. LD00A01ACC (blue color) or LD00A11ACC (white color).

There are also 8 blocks of logic functions freely con gurable by ETS (6 blocks available on IO62D01KNX). Device is equipped with KNX communication interface.







_					
Tec	nnı	cal	-6	atı	ıres

Mechanical data	• Dimensions: (H x W x D) : 34 x 34 x 11 mm
Mounting	• Inwall
Supply	• Via bus EIB/KNX cable: 21 ÷ 32 Vdc
Input - digital mode	 For free potential contacts (dry contacts) Max. length of Connecting Cables ≤ 30 m (twisted cable)
Output rate - LED	For LED use Eelectron LED code: • LD00A01ACC / LD00A11ACC 0.5 mA / 3.3 V

Order Codes

IO22D01KNX

Push Button interface inwall 2 in - 2 led out module

IO44D01KNX

Push Button interface inwall 4 in - 4 led out module

IO62D01KNX

Push Button interface inwall 6 in - 2 led out module

Analog / Digital Interface

ANALOG / DIGITAL MODULE 8 INPUT - 4 LED OUTPUT - 4 THERMOSTATS

AD84C01KNX module includes 4 digital inputs to interface dry contacts and 4 analog or digital inputs for dry contacts or temperature sensors and 4 LED outputs. Digital inputs can interface sensors, traditional buttons, etc; 4 low voltage/current outputs can drive LED for synoptics panels or switches. Inputs $5 \div 8$, set as analog inputs, can enable up to 4 temperature probes (with On/Off threshold) or 4 thermostats to control heating and cooling equipments, valves, 2 and 4 pipes fan coils; etc. Device is equipped with KNX communication interface.



Technical Features

Mechanical data	• Dimensions: (H x W x D) : 43 x 36 x 24 mm
Mounting	• Inwall
Supply	• Via bus EIB/KNX cable: 21 ÷ 32 Vdc
Input - digital mode	 For free potential contacts (dry contacts) Max. length of Connecting Cables ≤ 30 m (twisted cable)
Input - analog mode for temperature probe	For NTC temperature probe eelectron code: • TS01A01ACC (range from -20°C to +100°C) • TS01B01ACC (range from -50°C to +60°C) • Max. length of Connecting Cable: ≤ 30 m (twisted cable)
Output rate - LED	For LED use Eelectron LED code: • LD00A01ACC / LD00A11ACC) 0.5 mA / 3.3 V

Order Codes

AD84C01KNX

Analog / Digital Module 8 Input - 4 Led Output - 4 Thermostats

DMX Gateway

KNX - DMX

Interface between KNX bus and DMX512 bus. Combines devices for building automation with control devices dedicated to lighting and special effects. One-way gateway that receives telegrams from the KNX bus and data bus to DMX512. Scenarios of all 512 channels can be configured and managed with KNX group addresses.



Technical Features

Mechanical data	Dimensions: 6 DIN modules
Supply	 Via bus EIB/KNX cable: 21 ÷ 32 Vdc Auxiliary supply: 9-30 Vdc, 100 mA, separated
Output	• DMX / RS485 bus

Order Codes

IC00B01DMX Gateway KNX-DMX

DALI Gateway

KNX - DALI

The DALI Gateway is an interface between a KNX installation and a DALI lighting system (Digital Addressable Lighting Interface). The DALI Gateway allows the switching and dimming of a maximum of 64 lights with a DALI operating device (e.g. electronic ballast). Up to 6 different addressing types of the DALI Gateway allow group orientated and individually-address control of DALI lights via KNX telegrams. This allows the integration of room-specific light controls, for example, of open-plan offices, multipurpose spaces, production facilities, training and conference rooms into the higher-level of KNX building management.

Depending on the configuration, up to 32 independent DALI groups are available for group addressing. For alternative control, these can be supplemented with 64 individually-addressable DALI device channels, as necessary. Optionally, master control of all connected DALI components is possible (broadcast). This means that there is no need to commission DALI, the lighting systems with few functions can be started up quickly and easily (simplified configuration without DALI commissioning).

The DALI Gateway is supplied completely via the mains voltage connection and makes the DALI system voltage (typically 16 Vdc) available. The device is designed for mounting on DIN rails.





Technical Features

Mechanical data	Dimensions: 4 DIN modules
Supply	 Via bus EIB/KNX cable: 21 ÷ 32 Vdc Auxiliary supply: 110 ÷ 240 Vac (50/60 Hz)
Output	 Control of up to 64 DALI devices Automatic ECG replacement Individual, group or central addressing Emergency lighting management Effect control for dynamic lighting effects or colour games Manual operation of the DALI groups Disabling function for each DALI group Operating hours counter

Order Codes

IC00P01DAL

Gateway KNX/DALI

IC00P02DAL

Gateway KNX/DALI - tunable white

KNX Basic Presence Detector

The BASIC version of Eelectron presence detectors range is suitable for ceiling mounting up to 4 m height.

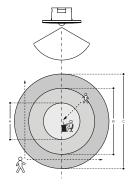
Presence detection, based on a passive infrared sensor has 5 independently configurable channels with different functions that can be activated.

The device has a rear connector with 3 digital inputs that can be connected to buttons or switches free of potential and used for on / off commands, dimming, shutters or blinds / scenarios, sequences, step commands, etc. One of the 3 inputs can be configured as analogue for the connection of NTC temperature probes (see eelectron probes code TS00A01ACC / TS00B01ACC) with which to send the temperature measurement on the

12 logic blocks are available to implement simple expressions with logical or threshold operator or complex expressions with algebraic and conditional

The device also integrates the "Virtual Holder Logic"; the field of application is the hotel room: through a magnetic sensor installed on the door and connected to a digital input (also to the sensor itself), accurate presence information is managed. The presence detection solution can deduce the presence of people in the room using one or more dedicated sensors. It also detects an unexpected presence and is able to differentiate more behaviors.





Detection range

h	А	В	С
2.5 m	3.8 m	4.5 m	6.4 m
3.0 m	4.0 m	5.0 m	7.0 m
3.5 m	5.0 m	6.0 m	8.6 m
4.0 m	6.0 m	7.2 m	9.2 m

- A | Person working at the desk
- B | Person moving towards the sensor C | Person moving sideways with respect to the sensor

Technical Features

100111110di 1 Odidi 00		
Mechanical data	• Dimensions: Ø × H 81 x 37 mm	
Mounting	Ceiling mounting, flush-mounted, surface installation	
Supply	• Via bus EIB/KNX cable: 21 ÷ 32 Vdc	
Input - digital mode	 For free potential contacts (dry contacts) Max. length of Connecting Cables ≤ 30 m (twisted cable) 	
Input - analog mode for temperature probe	For NTC temperature probe eelectron code: • TS01A01ACC (range from -20°C to +100°C) • TS01B01ACC (range from -50°C to +60°C) • Max. length of Connecting Cable: ≤ 30 m (twisted cable)	

Order Codes

PD00E00KNX

KNX Presence detector Basic

PD00E00ACC

Surface mounting enclosure

PD00E01ACC

Box mounting frame

KNX Standard Presence Detector

WITH LIGHTING CONTROL

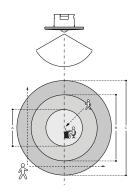
The STANDARD version of Eelectron presence detectors range is suitable for ceiling mounting up to 4 m height and includes a brightness sensor for environmental lighting control. Presence detection, based on a passive infrared sensor, has 5 independently configurable channels with different functions that can be activated: presence with or without brightness control and with automatic or semi-automatic detection; constant brightness independent or presence dependent with automatic or semi-automatic activation.

The device has a rear connector with 3 digital inputs that can be connected to buttons or switches free of potential and used for on / off commands, dimming, shutters or blinds / scenarios, sequences, step commands, etc. One of the 3 inputs can be configured as analogue for the connection of NTC temperature probes (see eelectron probes code TS00A01ACC / TS00B01ACC) with which to send the temperature measurement on the bus. 12 logic blocks are available to implement simple expressions with logical or threshold operator or complex expressions with algebraic and conditional operators.

The device also integrates the "Virtual Holder Logic"; the field of application is the hotel room: through a magnetic sensor installed on the door and connected to a digital input (also to the sensor itself), accurate presence information is managed. The presence detection solution can deduce the presence of people in the room using one or more dedicated sensors. It also detects an unexpected presence and is able to differentiate more behaviors.

The device manages the ambient lighting based on the measured illuminance; it is also possible to enable the logic called "Circadian Rhythm" with which brightness and color temperature are imposed on the basis of predefined curves or on the basis of the real position of the sun during the day with respect to a terrestrial coordinate.





Detection range

h	А	В	С
2.5 m	3.8 m	4.5 m	6.4 m
3.0 m	4.0 m	5.0 m	7.0 m
3.5 m	5.0 m	6.0 m	8.6 m
4.0 m	6.0 m	7.2 m	9.2 m

- A | Person working at the desk
- B | Person moving towards the sensor C | Person moving sideways with respect to the sensor

Technical Features

Mechanical data	• Dimensions: Ø × H 81 x 37 mm
Mounting	Ceiling mounting, flush-mounted, surface installation
Supply	• Via bus EIB/KNX cable: 21 ÷ 32 Vdc
Input - digital mode	 For free potential contacts (dry contacts) Max. length of Connecting Cables ≤ 30 m (twisted cable)
Input - analog mode for temperature probe	For NTC temperature probe eelectron code: • TS01A01ACC (range from -20°C to +100°C) • TS01B01ACC (range from -50°C to +60°C) • Max. length of Connecting Cable: ≤ 30 m (twisted cable)

Order Codes

PD00E01KNX

KNX Presence detector Standard with lighting control

PD00E00ACC

Surface mounting enclosure

PD00E01ACC

Box mounting frame

KNX High Bay Presence Detector

WITH LIGHTING CONTROL

The HIGH BAY version of Eelectron presence detectors range is suitable for ceiling mounting up to 16 m height and includes a brightness sensor for environmental lighting control. Presence detection, based on a passive infrared sensor, has 5 independently configurable channels with different functions that can be activated: presence with or without brightness control and with automatic or semi-automatic detection; constant brightness independent or presence dependent with automatic or semi-automatic activation.

The device has a rear connector with 3 digital inputs that can be connected to buttons or switches free of potential and used for on / off commands, dimming, shutters or blinds / scenarios, sequences, step commands, etc. One of the 3 inputs can be configured as analogue for the connection of NTC temperature probes (see eelectron probes code TS00A01ACC / TS00B01ACC) with which to send the temperature measurement on the bus. 12 logic blocks are available to implement simple expressions with logical or threshold operator or complex expressions with algebraic and conditional operators.

The device also integrates the "Virtual Holder Logic"; the field of application is the hotel room: through a magnetic sensor installed on the door and connected to a digital input (also to the sensor itself), accurate presence information is managed. The presence detection solution can deduce the presence of people in the room using one or more dedicated sensors. It also detects an unexpected presence and is able to differentiate more behaviors.

The device manages the ambient lighting based on the measured illuminance; it is also possible to enable the logic called "Circadian Rhythm" with which brightness and color temperature are imposed on the basis of predefined curves or on the basis of the real position of the sun during the day with respect to a terrestrial coordinate.



Detection range

h	Ø
5 m	6 m
12 m	14 m
16 m	19 m

Technical Features

Mechanical data	• Dimensions: Ø × H 81 x 37 mm
Mounting	Ceiling mounting, flush-mounted, surface installation
Supply	• Via bus EIB/KNX cable: 21 ÷ 32 Vdc
Input - digital mode	 For free potential contacts (dry contacts) Max. length of Connecting Cables ≤ 30 m (twisted cable)
Input - analog mode for temperature probe	For NTC temperature probe eelectron code: • TS01A01ACC (range from -20°C to +100°C) • TS01B01ACC (range from -50°C to +60°C) • Max. length of Connecting Cable: ≤ 30 m (twisted cable)

Order Codes

PD00E09KNX

KNX High bay presence detector with lighting control

PD00E00ACC

Surface mounting enclosure

PD00E01ACC

Box mounting frame

KNX Multi.Sensor Presence Detector

WITH LIGHTING CONTROL, TEMPERATURE, HUMIDITY, SOUND SENSOR

The MULTI.SENSOR of Eelectron presence detectors range is suitable for ceiling mounting up to 4 m height. The device includes a brightness sensor for environmental lighting control, humidity and temperature sensors with the relative control algorithms and a sound sensor that can be used in rooms with parts not totally visible to the infrared sensor.

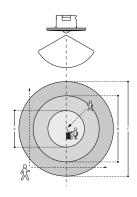
Presence detection, based on a passive infrared sensor, has 5 independently configurable channels with different functions that can be activated: presence with or without brightness control and with automatic or semi-automatic detection; constant brightness independent or presence dependent with automatic or semi-automatic activation.

The device has a rear connector with 3 digital inputs that can be connected to buttons or switches free of potential and used for on / off commands, dimming, shutters or blinds / scenarios, sequences, step commands, etc. One of the 3 inputs can be configured as analogue for the connection of NTC temperature probes (see eelectron probes code TS00A01ACC / TS00B01ACC) with which to send the temperature measurement on the bus or manage a complete thermostat module. The thermostat manages 2 stages with an integrated PI controller for controlling heating and cooling equipment, valves, 2 and 4-pipe fan coils, etc.

The humidity sensor manages the measurement of the ambient relative humidity and allows the control with thresholds and ysteresis of humidification and dehumidification equipments.

12 logic blocks are available to implement simple expressions with logical or threshold operator or complex expressions with algebraic and conditional operators. The device also integrates the "Virtual Holder Logic"; the field of application is the hotel room: through a magnetic sensor installed on the door and connected to a digital input (also to the sensor itself), accurate presence information is managed. The presence detection solution can deduce the presence of people in the room using one or more dedicated sensors. It also detects an unexpected presence and is able to differentiate more behaviors. The device manages the ambient lighting based on the measured illuminance; it is also possible to enable the logic called "Circadian Rhythm" with which brightness and color temperature are imposed on the basis of predefined curves or on the basis of the real position of the sun during the day with respect to a terrestrial coordinate.





h	А	В	С
2.5 m	3.8 m	4.5 m	6.4 m
3.0 m	4.0 m	5.0 m	7.0 m
3.5 m	5.0 m	6.0 m	8.6 m
4.0 m	6.0 m	7.2 m	9.2 m

- A | Person working at the desk
- B | Person moving towards the sensor C | Person moving sideways with respect to the sensor

Technical Features

Mechanical data	• Dimensions: Ø × H 81 x 37 mm
Mounting	Ceiling mounting, flush-mounted, surface installation
Supply	• Via bus EIB/KNX cable: 21 ÷ 32 Vdc
Input - digital mode	 For free potential contacts (dry contacts) Max. length of Connecting Cables ≤ 30 m (twisted cable)
Input - analog mode for temperature probe	For NTC temperature probe eelectron code: • TS01A01ACC (range from -20°C to +100°C) • TS01B01ACC (range from -50°C to +60°C) • Max. length of Connecting Cable: ≤ 30 m (twisted cable)

Order Codes

PD00E02KNX

KNX Presence detector Multi.Sensor lighting control, temperature, humidity, sound sensor

PD00E00ACC

Surface mounting enclosure

PD00E01ACC

Box mounting frame

SM03E01ACC

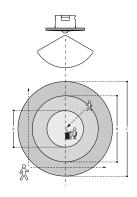
Slave sensor CO₂ + Temperature

WITH LIGHTING CONTROL, TEMPERATURE, HUMIDITY, SOUND SENSOR, UTILIZATION RANGE AND OCCUPANCY

The SPACE sensor of Eelectron presence detectors range is suitable for ceiling mounting up to 4 m height. The device includes a brightness sensor for environmental lighting control, humidity and temperature sensors with the relative control algorithms and a sound sensor that can be used in rooms with parts not totally visible to the infrared sensor. Presence detection, based on a passive infrared sensor, has 5 independently configurable channels with different functions that can be activated: presence with or without brightness control and with automatic or semi-automatic detection; constant brightness independent or presence dependent with automatic or semiautomatic activation. The device has a rear connector with 3 digital inputs that can be connected to buttons or switches free of potential and used for on / off commands, dimming, shutters or blinds / scenarios, sequences, step commands, etc. One of the 3 inputs can be configured as analogue for the connection of NTC temperature probes (see eelectron probes code TS00A01ACC / TS00B01ACC) with which to send the temperature measurement on the bus or manage a complete thermostat module. The thermostat manages 2 stages with an integrated PI controller for controlling heating and cooling equipment, valves, 2 and 4-pipe fan coils, etc. The humidity sensor manages the measurement of the ambient relative humidity and allows the control with thresholds and ysteresis of humidification and dehumidification equipments. 12 logic blocks are available to implement simple expressions with logical or threshold operator or complex expressions with algebraic and conditional operators. The device also integrates the "Virtual Holder Logic"; the field of application is the hotel room: through a magnetic sensor installed on the door and connected to a digital input (also to the sensor itself), accurate presence information is managed. The presence detection solution can deduce the presence of people in the room using one or more dedicated sensors. It also detects an unexpected presence and is able to differentiate more behaviors. The device manages the ambient lighting based on the measured illuminance; it is also possible to enable the logic called "Circadian Rhythm" with which brightness and color temperature are imposed on the basis of predefined curves or on the basis of the real position of the sun during the day with respect to a terrestrial coordinate.

To further integrate presence detection, the Utilization function can enable functionalities for mapping space status and related usage/availability i.e. space occupancy and % of utilization rates and can be used to create dashboards, analytics, etc. Moreover, the integrated Occupancy function detects useful data for the processing of information related to the intensity of the activity of occupants within the monitored areas allowing the generation of a "heat map" of the building areas.





h	А	В	С
2.5 m	3.8 m	4.5 m	6.4 m
3.0 m	4.0 m	5.0 m	7.0 m
3.5 m	5.0 m	6.0 m	8.6 m
4.0 m	6.0 m	7.2 m	9.2 m

- A | Person working at the desk
- Person moving towards the sensor Person moving sideways with respect to the sensor

Technical Features

Mechanical data	• Dimensions: Ø × H 81 x 37 mm
Mounting	Ceiling mounting, flush-mounted, surface installation
Supply	• Via bus EIB/KNX cable: 21 ÷ 32 Vdc
Input - digital mode	 For free potential contacts (dry contacts) Max. length of Connecting Cables ≤ 30 m (twisted cable)
Input - analog mode for temperature probe	For NTC temperature probe eelectron code: • TS01A01ACC (range from -20°C to +100°C) • TS01B01ACC (range from -50°C to +60°C) • Max. length of Connecting Cable: ≤ 30 m (twisted cable)

Order Codes

PD00E03KNX

KNX Presence detector Space lighting control, temperature, humidity, sound sensor, utilization range and occupancy

PD00E00ACC

Surface mounting enclosure

PD00E01ACC

Box mounting frame

SM03E01ACC

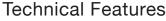
Slave sensor CO₂ + Temperature

Presence Detector

1 CH. CEILING MOUNTING PIR DETECTOR FOR "VIRTUAL HOLDER" APPLICATION

The device is a ceiling flush mount PIR detector.

It can be widely used in home, office, conference room, classrooms, hotel, corridor, underground parking lots, etc.



Mechanical data	• Dimensions: (H x W x D): 64x80x80 mm
Mounting	Ceiling mounting, surface installation
Range	 Up to Ø12 m at height of 2.5 m Operating temperature: 20° C to +50° C
Output rate CH1 - for Automation Control	 (Lux is invalid): - Max. 5 A (cos φ = 1) for 250 Vac - Max. 5 A for 30 Vdc - Max. 1 A (cos φ = 0.4) for 250 Vac



Order Codes

PD01X01CON

1 Ch. ceiling mounting PIR detector

PD02X01ACC

Surface mounting enclosure

Presence Detector

2 CH. CEILING MOUNTING PIR DETECTOR

The device is a ceiling flush mount PIR detector. The load will be switched on automatically when the movement is detected and the ambient light level is below the Lux setting value. Until there is no movement detected and the pre-set delay time has been expired, load will be switched off automatically. User can pre-set the desired Lux and Time values by VR or IR setting for automatic control lighting on / off with low initial cost and great energy saving potential. PD02X01CON can also be used in many different places for automation control. It can be widely used in home, office, conference room, classrooms, hotel, corridor, underground parking lots, etc.



Technical Features

Mechanical data	• Dimensions: (H x W x D): 64x80x80 mm
Mounting	Ceiling mounting, surface installation
Range	 Up to Ø12 m at height of 2.5 m Operating temperature: 20° C to +50° C
Output rate CH1 - for lighting	 Incandescent Lamp: Max. 2000 W AC Halogen Lamp: Max. 1000 W LV Halogen Lamp: Max. 1000 VA / 600 W (traditional Max. 1000VA / 900 W (electronics) Fluorescent Lamp: Max. 1000 VA / 600 W (uncompensated) Max. 900 VA / 100 µF 25 x (1 x 18 W); 12 x (2 x 18 W); 15 x (1 x 36 W); 7 x (2 x 36 W); 10 x (1 x 58 W); 5 x (2 x 58 W) LED Lamp: Max. 400 W Energy Saving Lamp: Max. 600 VA / 400 W (include CFL and PL lamp)
Output rate CH2 - for Automation Control	 (Lux is invalid): - Max. 5 A (cos φ = 1) for 250 Vac - Max. 5 A for 30 Vdc

- Max. 1 A (cos φ = 0.4) for 250 Vac

Order Codes

PD02X01CON

2 Ch. ceiling mounting PIR detector

PD02X01ACC

Surface mounting enclosure

Energy Meter

SINGLE PHASE 63A-KNX

This Energy-meter provides the essential measurement capabilities required to monitor a single phase electrical installation.

- 0.25-5 (63) A, Class B, 230 Vac 50 Hz, -25 °C \div +55 °C, 4 Quadrants, 2 Tariffs
- Active Energy Class B (according to EN-50470) and Reactive Energy Class 2 (according to IEC 62053-23)
- Direct connected (up to 63 A)
- LCD display and 3 push-button keys (to read Energies, V, I, PF, F, P, Q and to configure some parameters)
- 1 push botton and 1 LED dedicated to KNX
- Display with 8 digits
- Self supplied (by the input voltage itself).

Device is intended to be installed on DIN rail.



Technical Features

Mechanical data	Dimensions: 2 DIN Modules
Supply	 Via bus EIB/KNX cable: 21 ÷ 32 Vdc Auxiliary supply: 230 Vac Operating supply voltage range: 92 ÷ 276 Vac Reference current 5 A / max current 63A / min. current 0.25 A / starting current 0.015 A Nominal frequency 50 Hz / frequency range: 45 ÷ 65 Hz Max Power consumption (voltage circuit) < 2VA (1 W)
Functionality	 Connection to single-phase network (2-wires) Tariff for active and reactive energy: n° 2 - T1 / T2
Overload capability	 Permanent voltage 276 Vac / temporary (1 s) 300 Vac Permanent current 63 A / temporary (10 ms) 1890 A
Protective class	Class II

Order Codes

PM10D01KNX

Energy Meter Single Phase 63A KNX

Energy Meter

KNX - COMPACT - THREE PHASE 63A - THREE PHASE TA

This Energy-meter provides the essential measurement capabilities required to monitor a three phase electrical installation.

- Direct connected (up to 63 A) cod. PM30D01KNX or TA connection cod. PM30D02KNX
- LCD display and 3 push-button keys (to read Energies, V, I, PF, F, P, Q and to configure some parameters)
- 1 push button and 1 LED dedicated to KNX.
- Display with 8 digits.
- Self supplied (by the input voltage itself).

Device is intended to be installed on DIN rail.





Technical Features

Mechanical data	Dimensions: 4 DIN Modules
Supply	 Via bus EIB/KNX cable: 21 ÷ 32 Vdc Reference voltage Line to Neutral: 230 Vac Reference voltage Line to Line: 400 Vac Operating supply voltage range: 92 ÷ 276 / 160 ÷ 480 Vac cod. PM30D01KNX: reference current 5 A / maximum current 63 A / minimum current 0.25 A / starting current 0.015 A cod. PM30D02KNX: reference current 1 A / maximum current 6A / minimum current 0.01 A / starting current 0.001 A cod. PM30D02KNX: max CT ratio 10000/5 A or 2000/1; ratio adjusting step 5 or 1 A Nominal frequency 50 Hz / frequency range: 45 ÷ 65 Hz Number of phases (wires): 3 (4) Max Power consumption (voltage circuit) ≤2 VA (0.6 W)
Functionality	 Connection to three-phase network (4-wires) Tariff for active energy: n° 2 - T1 / T2
Overload capability	Voltage: • continuos phase-phase 480 Vac • 1 second phase-phase 800 Vac • continuos phase-N 276 Vac • 1 second phase-N 300 Vac Current: • cod. PM30D01KNX: - continuos 63 A - 10ms 1890 A • cod. PM30D02KNX: - continuos 6 A - 0,5 ms 120 A

Order Codes

PM30D01KNX

Energy Meter Three Phase 63 A KNX

PM30D02KNX

Energy Meter Three Phase KNX with TA connection

Weather Station Plus

KNX

Measurement and evaluation of weather data: Wind speed, Wind direction, Precipitation, Brightness, Global radiation Twilight, Temperature, Relative air humidity and Air pressure

- Installation on the outside of buildings, preferable in the roof and facade area
- Operation with additional power supply Product characteristics
- Integrated GPS/GLONASS receiver for automated positioning
- Calculation of additional weather data: Absolute air humidity, chill temperature, comfort
- Function for shading control
- Integrated KNX bus coupling unit
- Measurement data acquisition and limit value monitoring
- Software logic modules for linking events
- Integrated heating



Technical Features

Mechanical data	• Dimensions: Ø×H 130×68 mm
Supply	 Via bus EIB/KNX cable: 21 ÷ 32 Vdc Auxiliary power supply: 21 ÷ 32 Vadc, Current consumption 100 ÷ 400 mA (dependent on the weather)
Degree of protection	• IP44

Order Codes

WS00A01KNX

Weather Station Plus KNX

KNX Time / Astronomical Master

ES01A00KNX is a digital electronic switch for time management of electrical utilities. It allows time programming (daily, weekly or yearly) or astronomical. ES01A00KNX can control 9 different channels on bus KNX. The programming of channel 1 is also replicated on the relay located on the device. Each channel can be associated with a different programming (time or astronomical). ES01A00KNX also offers the possibility of connecting via BUS a GPS module, ES01A00ACC (available as an accessory), which allows the acquisition of the time and the position through the satellite system, ensuring greater accuracy over time. The backup battery allows you to keep the settings even in case of blackout and can be replaced through the cover (sealable).



Technical Features

Mechanical data • Dimensions: 3 DIN Modules • Via bus EIB/KNX cable: 21 ÷ 32 Vdc • Auxiliary supply: 115 ÷ 230 Vac 50/60 Hz Output rate • Capacity at 250 Vac 16 A • Lamp loads • Incandescent lamps 2000 W • Fluorescent lamps (compensated) 250 VA • Low voltage halogen lamps 11000 VA • Halogen lamps at 240 V 2000 W • Low consumption lamps (CFL) 200 VA • Low consumption lamps (Downlights) 200 VA • LED 25 VA		
Auxiliary supply: 115 ÷ 230 Vac 50/60 Hz Capacity at 250 Vac 16 A Lamp loads Incandescent lamps 2000 W Fluorescent lamps (compensated) 250 VA Low voltage halogen lamps 11000 VA Halogen lamps at 240 V 2000 W Low consumption lamps (CFL) 200 VA Low consumption lamps (Downlights) 200 VA	Mechanical data	Dimensions: 3 DIN Modules
 Lamp loads Incandescent lamps 2000 W Fluorescent lamps (compensated) 250 VA Low voltage halogen lamps 11000 VA Halogen lamps at 240 V 2000 W Low consumption lamps (CFL) 200 VA Low consumption lamps (Downlights) 200 VA 	Supply	
	Output rate	 Lamp loads Incandescent lamps 2000 W Fluorescent lamps (compensated) 250 VA Low voltage halogen lamps 11000 VA Halogen lamps at 240 V 2000 W Low consumption lamps (CFL) 200 VA Low consumption lamps (Downlights) 200 VA

Order Codes

ES01A00KNX

KNX time/astronomical master

ES01A00ACC

Additional GPS module

Power Supply

640 mA

Power supply for generating bus voltage on a line with a maximum current of 640 mA. With integrated choke to decouple the power supply voltage from the bus. Connection with screw terminals.

Mounting on DIN rails EN 50022. Bus connection via bus terminal.



Technical Features	
Mechanical data	Dimensions: 3 DIN Modules
Supply	 Input voltage: 180 ÷ 264 Vac Output voltage: Rated voltage 30 Vdc Output current: Rated current 640 mA

Order Codes

PS00D03KNX 640 mA Power Supply

Power Supply

640 mA

The power supply unit PS00E03KNX provides the system power necessary for the KNX/EIB bus. The connection to the bus line is via the bus connection block located on the front side. The integrated choke prevents the data telegrams from short-circuiting on the bus line. When the built-in reset button is operated, the bus devices are returned to their initial state. For each bus line, at least one power supply unit PS00E03KNX is needed. Up to two power supply units may be attached to a single bus line. The distance between power supply unit PS00E03KNX and any of its bus devices must not exceed 350 m. The power supply unit PS00E03KNX has a voltage and current regulation and is therefore short-circuit proof. Short power failures can be bridged with a backup interval of approximately 200ms. The power supply unit PS00E03KNX can supply 30 Vdc power from an additional pair of terminals.



Technical Features	
Mechanical data	Dimensions: 5 DIN Modules
Supply	 Input voltage: 180 ÷ 264 Vac Output voltage: Rated voltage 30 Vdc Output current: Rated current 640 mA

Order Codes

PS00E03KNX 640 mA Power Supply

Line Coupler

KNX

The LC00B01KNX KNX line coupler has been made in a compact design. It connects two KNX bus segments (for example, a KNX line with a KNX area). The device has a filter table (8k bytes) and ensures a galvanic isolation between the lines. The coupler supports KNX longframes and is compatible with the ETS® software (ETS 4.2 or higher).

The buttons on the front panel allow disabling the telegram filter for testing purposes. The LEDs indicate operating conditions as well as communication errors on the KNX bus.



Technical Features

Mechanical data	Dimensions: 1 DIN Modules
Supply	• Via bus EIB/KNX cable: 21 ÷ 32 Vdc

Order Codes

LC00B01KNX Line Coupler KNX

USB-KNX

INTERFACE

The device enables the KNX bus system to be interfaced to a PC equipped with a port for programming or managing through appropriate software.



Technical Features

Mechanical data	Dimensions: 1 DIN Modules
Supply	 Via bus EIB/KNX cable: 21 ÷ 32 Vdc USB consumption: < 15 mA
USB Connection	Connector type B Max. cable length: 5 m

Order Codes

IN00A03USB USB-KNX Interface

KNX IP Interface KNX Secure

INTERFACE

The KNX IP Interface IN00S01IPI is a compact interface used to connect a PC to the KNX network. The connection is made through LAN (IP). Power is supplied via the KNX bus. The IP address can be obtained by a DHCP server or by manual configuration (ETS®) respectively. This device works according to the KNXnet/IP specification using the core, the device management and the tunneling part. The device supports KNX Security which can be enabled in ETS. With its interface functionality (tunneling) KNX security prevents from unauthorized access. The buttons are for diagnostic purposes. The LEDs indicate the operating status and communication errors on the bus.



Technical Features

Mechanical data	Dimensions: 1 DIN Modules
Supply	• Via bus EIB/KNX cable: 21 ÷ 32 Vdc
Lan connection	RJ-45 socketUp to 8 simultaneous tunneling connection

Order Codes

IN00S01IPI IP-KNX Interface KNX Secure

IP Router-KNX Secure

INTERFACE

With the KNX / IP router, a bidirectional communication among more KNX bus lines is possible through LAN networks. If the device is connected to a PC with an appropriate software (for example, ETS), it can also be used like a programming interface for KNX bus system. The IP address can be dynamically assigned via a DHCP server, or manually configured using ETS parameters. Communications are made in accordance with KNXnet / IP specifications. During the data transfer, it is possible to configure a filter table and keep up to 150 messages in the "buffer" memory.



Technical Features

Mechanical data	Dimensions: 1 DIN Modules
Supply	• Via bus EIB/KNX cable: 21 ÷ 32 Vdc
Lan connection	RJ-45 socketUp to 8 simultaneous tunneling connection

Order Codes

IN00S01RIP

Router IP-KNX Interface KNX Secure

ACCESSORIES

KNXBUS CABLE

It is used for installation in "smart" building applications. Guarantees perfect communication in accordance with specifications established by EIB / KNX, and is suitable for applications with fixed wiring inside channels and under plaster.



Technical Features	
Inner Conductor	Solid bare copper wire
Construction	• 1 x 2 x 0,8 or 2 x 2 x 0,8 mm
Dielectric	Low smoke zero halogen fire retardant compound (LSZHFRNC)
Colours	Red, black or red, black, yellow, white
Outer Jacket	Low smoke zero halogen fire retardant compound (LSZHFRNC)
Classified	• CEI 20-11 M1
According to	• IEC 60332-1, IEC 61034-1= IEC 61034-2
Diameter	• 5,20 mm ± 0,20 colour

Order Codes

CV00A01KNX

Double-bus cable 2x2x0, 8 coils 100 m

CV05A01KNX

Double-bus cable 2x2x0, 8 coils 500 m

CV00A02KNX

Single bus cable 1x2x0, 8 coils 100 m

CV05A02KNX

Single bus cable 1x2x0, 8 coils 500 m

Miniature LED Lamps

3V BLUE OR WHITE

Colour

Packages of 20 or 60 pcs LED with Blue or White light 3 V wired red/black.

• Green (RAL 6018)



Technical Features

Dimension

- 3 mm x 4.3 mm (width and height) and 3.85 mm (radius)
- Current: 20 mA
- Reverse Voltage: 5 V
- Luminous Intensity: 4000 Min Max 9000 mcd

Order Codes

LD00A01ACC

Miniature LED Lamps Blue 3 V 20 pcs

LD00A02ACC

Miniature LED Lamps Blue 3 V 60 pcs

LD00A11ACC

Miniature LED Lamps White 3 V 20 pcs

LD00A12ACC

Miniature LED Lamps White 3 V 60 pcs

KNX Wago Connector

RED / BLACK

BUS Connector Red / Black for EIB / KNX, with direct plug connection. They can be connected up to 4 pairs of wires to a KNX device, it can also be used as a branch terminal.



Technical Features		
Dimension	• (H. x W. x D.) 11.5 x 10 x 10 mm	
Features	Wire 22 to 18 AWG (0.6 - 1 mm) EN detected voltage 100 V Rated current 6 A Stripping length from 5 to 6 mm	

Order Codes

WG00A01ACC KNX Wago Connector Red / Black Box 100 pcs

Temperature Probe

INTERNAL/ EXTERNAL



Order Codes

TS01A04ACCTemperature probe 4 pcs

TS01B04ACCExternal temperature probe 4 pcs





Eelectron spa Via Monteverdi 6 | 20025 Legnano (MI) - Italia Tel: +39 0331 500802

Email: info@eelectron.com Web: www.eelectron.com